



People's Democratic Republic of Algeria Ministry of Higher Education and Scientific Research Larbi Tebessi University -Tebessa-Faculty of Exact Sciences and Natural and Life Sciences **Department** : Biology of living beings Water and Environment Laboratory **MASTER MEMORY Speciality** : Animal Biology **Option** : Animal Ecophysiology

## Thème :

Étude de l'effet des huiles essentielles d'une espéce endémique a l'egard des larves de trogoderma granarium.

Presented by :

M.Djabri Mouatez.

Jury members :

Pr. TINE-DJABBAR fouzia	U.Chahid Chikh larbi Tébessi –Tébessa	President
Pr.TALEB Salima	U.Chahid Chikh larbi Tébessi –Tébessa	Examiner
Pr.TINE Samir	U.Chahid Chikh larbi Tébessi –Tébessa	supervisor

Academic year : 2022/2023.

#### ACKNOWLEDGMENTS

At the culmination of this endeavor, I would like to begin by expressing my utmost gratitude to the Almighty God, who has bestowed upon me the strength and fortitude to complete this task.

In these lines, I wish to convey my sincere appreciation and profound gratitude to all those who have supported me through their presence, availability, and invaluable guidance.

My foremost gratitude goes to my esteemed supervisor, Professor Samir TINE, for graciously accepting the responsibility of guiding me. I am truly grateful for his unwavering dedication, insightful advice, and open-mindedness. It has been an absolute pleasure to learn and work alongside him. I also extend my heartfelt thanks to SOLTANI MERIEM (PHD student in the Department of Biology of Living Organisms, University of Tébessa) for her invaluable editorial and moral support throughout this journey.

Furthermore, I would like to extend my profound appreciation to the distinguished members of the jury for their honorable commitment to examining and evaluating this thesis. I express my sincere gratitude to Pr. TINE DJEBBAR Fouzia (Professor in the Department of Biology of Living Organisms, University of Tébessa) for presiding over the jury and Professor TALEB Salima (Professor in the Department of Applied Biology, University of Tébessa) for her meticulous examination of this work.

I am also indebted to my professors, who have consistently motivated me to strive for success and fostered my passion for my chosen field.

My gratitude also extends to my parents, who have been a source of boundless affection, patience, and generosity, as well as to my siblings, and friends.

Finally, in fear of inadvertently omitting any person, I extend my thanks to all those who have accompanied and supported me, whether near or far, up until this day



### summary

Title	Page
I. INTRODUCTION	01
II. MATERIALS AND METHODS	03
2.1. Insects rearing	03
2.2. chemicals	04
2.2.1. carvone	04
2.2.2. lomonene	05
2.2.3. linalool	06
2.3. fumigant bioassay	07
2.4. contact toxicity	08
2.5. repellent activity	09
2.6 determination of biochemical profile	10
2.6.1 carbohaydrate dosage	11
2.6.2 lipid dosage	12
2.6.3 protein dosage	12
2.7 enzymes of intermediary metabolism	13
2.7.1 aspartale aminotransferase	13
2.7.2. alanine aminotransferase (alt)	14
2.7.3. alkaline phosphatase(alp)	15
2.8. non_specific esterase assay (ESTs)	16
2.9. triglyceride determination	16
2.10. digistive enzymes assay	17
2.11. statistical analysis	18
III.Results.	20
3.1Insecticidal activity	20
3.1.1Fumigation toxicity	20
3.1.2.Ingestion toxicity	23
3.1.3.Repellent effect	26
3.2.Effect of the Three Bioactive Molecules on Biochemical Composition.	27
3.3. Effect on enzymes of intermediary metabolism.	28
3.4. Effect on digestive enzymes	30

IV. DISCUSSION	32
4.1.Insecticidal activity	32
4.2 Repellent activity	34
4.3 Effect on biochemical composition	35
4.4 Effect on intermediary-involved enzymes	36
4.5 Effect in digestive enzymes	38
V.CONCLUSION ET PERSPECTIVES	41
VI. ABSTRACT	42
Anglais	
Francais	
Arabe	
VII. BIBLIOGRAPHIC REFERENCES	



### List of tabels

Table	Titre	Page
Table 1	Total carbohydrate quanification in <i>T.granarium</i> larvae : calibration range establishment	11
Table 2	Total lipid quantification in <i>T.granarium</i> larvae : calibration range establishment	12
Table3	Total protein quantification in <i>T.granarium</i> larvae : calibration range establishment	13
Table 4	Toxicity of carvone (A) limonene (B) linalool (C) applied through fumigation ( $\mu$ l/l of air) on <i>T. granarium</i> larvae at different periods: Corrected mortality (%) (mean ± SEM, n = 5 repetitions of 10 individuals each): Tukey's HSD test	21
Table 5	Efficacy of Carvone (A) Limonene (B) Linalool (C) applied by fumigation on <i>T. granarium</i> larvae: determination of lethal concentrations and their confidence intervals (95%).	22
Table 6	Toxicity of carvone (A) limonene (B) linalool (C) applied through contact $(\mu l/ml \text{ of air})$ on <i>T. granarium</i> larvae at different periods: Corrected mortality (%) (mean ± SEM, n = 4 repetitions of 10 individuals each): Tukey's HSD test.	24
Table 7	Efficacy of Carvone (A) Limonene (B) Linalool (C) applied by contact on <i>T. granarium</i> larvae: determination of lethal concentrations and their confidence intervals (95%).	25
Table 8	Percentage (PR) and class (CR) of repellence of carvone, limonene and linalool on <i>T. granarium</i> larvae.	26



## List of figure

figure	Titre	Page
Figure1	Trogoderma granarium : dorsal (A) and ventral (B) face .	04
Figure 2	Carvone : abioactive molecule , in liquid from.	05
Figure 3	lomonene: abioactive molecule, in liquid from.	06
Figure 4	linalool: abioactive molecule, in liquid from.	07
Figure 5	Fumigant toxicity bioassay.	08
Figure 6	Contact toxicity bioassay.	09
Figure 7	Repellent activity.	10
Figure 8	AST commercial kit	14
Figure 9	ALT commercial kit.	15
Figure 10	ALPcommercial kit.	16
Figure 11	Triglyceride commercial kit.	17
Figure 12	Effect of carvone, limonene and linalool applied through fumigation on <i>T</i> . <i>granarium</i> larvae at different periods: Dose-response curve expressing the percentage of corrected mortality as a function of the logarithm of doses.	22
Figure 13	Effect of carvone, limonene and linalool applied through contact on <i>T</i> . <i>granarium</i> larvae at different periods: Dose-response curve expressing the percentage of corrected mortality as a function of the logarithm of doses.	25
Figure 14	Effect of carvone, limonene and linalool (CL25 and CL50) applied through fumigation against <i>T. granarium</i> larvae on protein content (A), carbohydrate content (B), and lipid content (C) at 72h after treatment (mean $\pm$ SEM, n=3 repetitions, each consisting of 10 individuals).	28
Figure 15	Effect of carvone, limonene and linalool (CL25 and CL50) applied through fumigation against <i>T. granarium</i> larvae on enzymatic biomarkers: ALT (A), AST (B), Esterase (C), and ALP (D) at 72h after treatment (mean $\pm$ SEM, n=3 repetitions, each consisting of 10 individuals).	29
Figure 16	Effect of carvone, limonene and linalool (CL25 and CL50) applied through fumigation against <i>T. granarium</i> larvae on the amount of triglyceride, at 72h after treatment (mean $\pm$ SEM, n=3 repetitions, each consisting of 10 individuals).	30
Figure 17	Effect of carvone, limonene and linalool (CL25 and CL50) applied through fumigation against <i>T. granarium</i> larvae on digestive enzymes activity: $\alpha$ -amylase (A) Protease (B) Chitinase (C) and lipase (D), at 72h after treatment (mean ± SEM, n=3 repetitions, each consisting of 10 individuals).	31

# INTRODUCTION

#### I. INTRODUCTION

Agricultural and animal stored products are subjected not only to physico-chemical aggressions but also to biotic attacks by more than 20,000 field insects including six hundred species of beetles, more than 70 moth species and around 355 species of mites, resulting in quantitative and qualitative losses worldwide (Bhumi et al. 2017; Nagpal and Kumar 2012; Rajendran 2005). This unfortunate situation not only poses health hazards to humans, leading to malnutrition but also imposes a significant annual financial burden of millions of dollars on the national exchequer (Nagpal and Kumar 2012).

Globally, the infestation of stored grain insects results in grain losses ranging from 10% to 20% (Pedigo and Rice 2014; Rajendran and Sriranjini 2008). The khapra beetle, *Trogoderma granarium* (Everts) (Coleoptera: Dermestidae) is a key stored product insect pest that has been categorized as a quarantine organism by European and Mediterranean Plant Protection Organization (EPPO 2011). It has been considered as one of the most hundred hazardous invaders in the world (Lowe et al., 2000). The ability of *T. granarium* to spread and proliferate is highly determined by the fact of its capability to feed on a wide range of commodities such as stored cereals, amylaceous products, and various non-grain commodities (Degri and Zainab, 2013; Athanassiou et al., 2016; Kavallieratos et al., 2019). Furthermore, its larvae may tolerate the insecticidal treatments, develop a survival ability in worse conditions and fall under facultative diapause for several years, which makes them a global threat to food security (Dwivedi and Shekhawat 2004; Edde et al., 2012; Myers and Hagstrum, 2012; Athanassiou et al., 2015).

Management of agricultural insect pests over the past half century has been largely depending on the use of chemical pesticides and fumigants (methyl bromide, phosphine) for field and postharvest protection of crops. These chemicals pose adverse effects on human health and surrounding ecosystems (Damalas and Eleftherohorinos 2011; Islam and Ahmed 2016; Islam et al. 2016a). In addition, it was observed that repeated use of these techniques has resulted in the development of insect resistance and the scenario has become challenging for entomology researchers (Ahmedani et al. 2007). These issues have prompted scientists to search for new classes of safer pest control agents that would be inexpensive, biodegradable, non-toxic to humans, and environmentally friendly. Several studies have shown insecticidal and physiological

1

effects of essential oils of aromatic plants and their constituents (Oftadeh et al., 2020; Dutra et al., 2020; Gong & Ren 2020; Guettal et al., 2021a, b; Tine-Djebbar et al., 2023). They show a broad spectrum of activity against pest insects including fumigants (Jayakumar et al. 2017), contact insecticides (Aryani and Auamcharoen, 2016), repellents (Ebrahimifar et al. 2021), antifeedants (Ali et al. 2017; Sayada et al., 2021a) and can also affect certain biological parameters such as growth rate (Senthil-Nathan et al. 2008), developmental duration and reproduction (Boughdad et al. 2011).

Before using these substances to combat pests, it is crucial to have a thorough understanding of plant essential oils (EOs), or their active metabolites, and how they interact with the physiology of insect pests (Shahriari et al. 2019). Plant essential oils are typically composed of complex mixtures of mono-and sesquiterpenoids (El-Saadony et al., 2022). They have various modes of action targeting different systems such as nervous and neuromuscular systems (pyrethrum, sabadilla, nicotine and riania), mitochondria (rotenone), and hormonal system (azadirachtin). They interact with behavioral activity, metabolic processes, anatomy, biochemical activities, and certain physiological functions (Ahmed et al. 2021; Karabörklü & Ayvaz, 2023).

In the view of above-mentioned facts, present study was undertaken to investigate the effects of three bioactive molecules named: carvone, linalool, and limonene on *T. granarium* larvae such as fumigant and contact toxicity, repellent activity, and feeding by measurement of some digestive enzymes ( $\alpha$ -amylase, protease, chitinase and lipase). Finally, enzymes of intermediary metabolism (aspartate aminotransferase (AST), alanine aminotransferase (ALT), alkaline phosphatase (ALP) and esterase) and energy reserves were also examined to give additional information on their mode of action.

2

# MATERIALS AND METHODS

#### **II. MATERIALS AND METHODS**

#### 2.1. Insects rearing

*Trogoderma granarium* Everts (Coleoptera: Dermestidae) is an economic insect pest of stored products and has the status of quarantine species in several countries (Papanikolaou et al., 2019). Considered as an "alien invasive-species" in different parts of the world, it is a voracious primary feeder of sound cereal grains, broken food kernels, and their processed commodities with the ability to cause 30-70% losses in a short period of time (Kavallieratos et al., 2019). This beetle is one of the most notorious pests affecting stored cereals in numerous tropical and subtropical regions worldwide (Ahmedani et al., 2011). The larvae are spindle-shaped, with a brownish-yellow color, and covered in abundant tufts of hair (Fig. 1). They exhibit remarkable resilience, being capable of enduring adverse environmental conditions for extended periods (Appert, 1985). They also create silken webbing and fecal pellets, further degrading the quality of the stored food. The adult beetles are dark brown to black in color and have a characteristic appearance due to their humped thorax. They possess well-developed antennae and chewing mouthparts.

The collection of this pest was carried out at the Algerian interprofessional cereals office of Tebessa (OAIC). Its mass rearing was conducted at the Water and Environment Laboratory at the University of Tebessa. Individuals were kept in plastic jars, containing healthy, uninfested, and untreated wheat obtained from the cooperative for cereals and legumes as a food substrate. The rearing was maintained at  $27 \pm 3$ °C and 65% relative humidity for many generations in order to obtain healthy and pure individuals. The systematic position of this species is as follows:

Kingdom: Animalia Phylum: Arthropoda Class: Insecta Order: Coleoptera Family: Dermestidae Genus: Trogoderma Species: *Trogoderma granarium* (Everts, 1898)




Figure 1. Trogoderma granarium: dorsal (A) and ventral (B) face (Personal photos).

#### 2.2. Chemicals

#### 2.2.1. Carvone

Carvone is a monoterpene ketone (2-methyl-5-(1-méthylethenyl)-2-cyclohexen-1-one) ( $C_{10}H_{14}O$ ) with a boiling point of 230 °C, which has an asymmetric carbon. Chemically, carvone exists in two forms (enantiomers (+)-carvone and (–)-carvone) with the same chemical and physical properties and which differ only in their rotatory power (Fig. 2). This monoterpene is present in the essential oils of some plant species, including *Mentha spp., Origanum spp., Rosmarinus spp., Thymus spp.*, and many others (Bouyahya et al ., 2020a; Bouyahya et al., 2020b; Bouyahya et al., 2020c; bouyahya et al., 2017a; Bouyahya et al., 2017b; Bouyahya et al., 2017c).

With its varied actions on subcellular, cellular, and molecular actions, carvone is a natural product widely used in the pharmaceutical industry, cosmetics and agriculture (De Carvalho & Da Fonseca, 2006; Morcia et al., 2016). Furthermore, it has such effects as antioxidant (Zhao & Du, 2020), insecticide (Fang et al., 2010) and repellent (Yoon et al., 2007).



Figure 2. Carvone; a bioactive molecule, in liquid form (Personal photo).

#### 2.2.2. Limonene

Chemically, limonene is 1-methyl-4-(1-methyl phenyl) cyclohexene consisting of 2 isoprene units having molecular formula as  $C_{10}H_{16}$  (Burdock & Fenaroli, 2004). Limonene is a monocyclic terpene produced by more than 300 plants across the world (Burdock & Fenaroli, 1995), it is the most relevant compound in essential oils from the peels of citrus fruits, such as orange. Limonene is a colorless liquid and it exists as two optical isomers, named R- or L-limonene, and as a racemic mixture (Zuliakha & al .2015). In the Code of Federal Regulations, limonene is recognized as a safe substance (Thomas & Bessiére, 1989; Mira, 1999). Therefore, it is widely used in several industries, in edibles as a flavor additive in foods, and perfumeries and in cleaning products as a fragrance (Filipsson et al., 1998). Besides, this compound also has insecticidal properties (Ibrahim et al., 2001; Aciole et al., 2011; Ruiz et al., 2011).



Figure 3. Limonene; a bioactive molecule, in liquid form (Personal photo).

#### 2.2.3. Linalool

Linalool exists in two enantiomeric forms, S-(+)- and R-(-)-linalool, which differ in their olfactory and physiological properties (Peana et al 2002). Many plants produce linalool, with members of the Lamiaceae (mints), Lauraceae (laurels, cinnamon, rosewood) and Rutaceae (citrus), often accumulating linalool in abundance (SIDS Initial Assessment Report. 2002) . Linalool is an unsaturated monoterpene alcohol with the specific odor description; "light and refreshing, floral-woody, with a faint citrusy note" (Arctander .1994). It is also the principal component of many essential oils known to exhibit several biological activities such as antibacterial and antiplasmodial effects (Van zyl et al.2006). Traditionally, it has been (and still is) used in the form of natural products such as dried herbs, as a fumigant for the storage of cereals and as a deterrent against pests (Kamatou & Viljoen, 2008). The repellent properties of this molecule together with negligible toxicity to humans and low tendency to bioaccumulation, justifies further research to investigate its feasibility as a phytobiocide.



Figure 4. Linalool; a bioactive molecule, in liquid form (Personal photo).

7



#### **III.Results**:

#### 3.1Insecticidal activity:

3.1.1 Fumigation toxicity:

After a screening test, different concentrations of carvone, limonene and linalool were applied against *T. granarium* larvae through fumigation. Parallel control groups were also set up. No mortality was observed in the control series.

The corrected mortalities recorded during the fumigation toxicity tested by carvone ranged from 15 % at 24 h to 41.67 % at 72 h for the lowest dose (66.66  $\mu$ l/ml), and from 58.33% at 24 h to 96.67% at 72 h for the highest dose (266.66  $\mu$ l/ml). For limonene, the corrected mortalities ranged from 8 % at 24 h to 28 % at 72 h for the lowest dose (500  $\mu$ l/ml), and from 34% at 24 h to 96 % at 72 h for the highest dose (1000 $\mu$ l/ml). Finally, for linalool corrected mortalities ranged from 0 % at 24 h to 24 % at 72 h for the lowest dose (133.33  $\mu$ l/ml), and from 26% at 24 h to 98 % at 72 h for the highest dose (1066.66 $\mu$ l/ml).

Mortalities increase significantly according to the applied doses of and the time after treatment in *T.granarium* larvae treated by fumigation. For carvone, at 24 h ( $F_{3,20}=91$ ; p<0.0001), 48 h ( $F_{3,20}=115.7$ ; p<0.0001), and 72 h ( $F_{3,20}=95.52$ ; p<0.0001). For limonene, at 24 h ( $F_{3,16}=29.04$ ; p<0.0001), 48 h ( $F_{3,16}=91.50$ ; p<0.0001), and 72 h ( $F_{3,16}=115.1$ ; p<0.0001). Finally, for linalool, at 24 h ( $F_{3,16}=28.07$ ; p<0.0001), 48 h ( $F_{3,16}=62.93$ ; p<0.0001), and 72 h ( $F_{3,16}=159.6$ ; p<0.0001).

The results indicate that the three bioactive components applied through fumigation exhibit insecticidal activity with a dose-response relationship towards *T. granarium*. The ranking of doses using the Tukey's HSD test reveals the existence of 3 groups for carvone in the 3 periods. The treatment with limonene reveals the existence of 3 groups in 24, 48h, and 4 groups in 72h. Finally, for linalool, we have 3 groups in 24h and 4 groups in 48h and 72h after treatment.

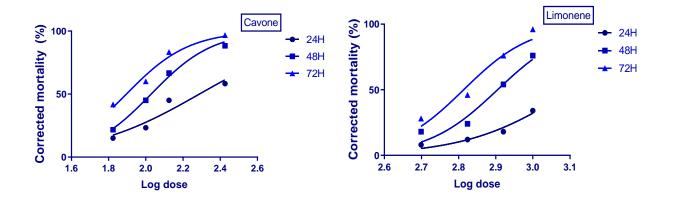
The dose-response curve expressing the percentage of mortality as a function of the logarithm of the applied doses (Fig. 12) allowed for the estimation of lethal concentrations (LC) along with their confidence intervals and HillSlope (Table 5).

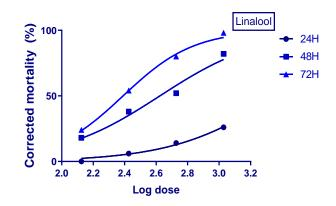
**Table 4.** Toxicity of carvone (A) limonene (B) linalool (C) applied through fumigation ( $\mu$ l/l of air) on *T*. *granarium* larvae at different periods: Corrected mortality (%) (mean  $\pm$  SEM, n = 5 repetitions of 10 individuals each): Tukey's HSD test.

Α				
dose	66.66	100	133.33	266.66
time	~			
24 h	15.00±5.00 a	23.00±4.44 b	45.00±5.00 c	58.33±2.77 d
48 h	21.66±2.77 a	45.00±6.66 b	66.66±4.44 c	88.33±5.55 d
72 h	41.67±5.56 a	60.00±3.33 b	83.33±4.44 c	96.67±4.44 d

B dose time	500	666.66	833.33	1000
24 h	8.00±3.20 a	12.00±3.20 a	18.00±3.20 b a	34.00±4.80 c
48 h	18.00±3.20 a	24.00±4.80 a	54.00±7.20 b	76.00±4.80 c
72 h	28.00±6.40 a	46.00±4.80 b	76.00±4.80 c	96.00±4.80 d

С				
dose	133.33	266.66	533.33	1066.66
time	_			
24 h	0.00±0.00 a	6.00±4.80 a	14.00±4.80 b a	26.00±4.80 c
48 h	18.00±6.40 a	38.00±3.20 b	52.00±6.40 c	82.00±6.40 d
72 h	24.00±4.80 a	54.00±4.80 b	80.00±4.00 c	98.00±3.80 d





**Figure 12.** Effect of carvone, limonene and linalool applied through fumigation on *T. granarium* larvae at different periods: Dose-response curve expressing the percentage of corrected mortality as a function of the logarithm of doses.

**Table 5.** Efficacy of Carvone (A) Limonene (B) Linalool (C) applied by fumigation on *T. granarium* larvae: determination of lethal concentrations and their confidence intervals (95%).

R

Α					
Space	time	R2	Hill slope	LC 25 CI	LC 50 CI
	24 H	0.91	1.45	91.09 0.25±162.10	194.10 119.00±161473
T.granarium	48 H	0.99	2.60	70.04 52.90±84.29	106.80 93.55±122.50
	72 H	0.97	2.57	51.30 20.69±70.86	78.60 52.14±96.70

Space	time	R2	Hill slope	LC 25 CI	LC 50 CI
	24 H	0.91	1.45	892.20 756.70±1383	1272 1030±5815
T.granarium	48 H	0.99	2.60	632.90 344.50±797.00	803.40 658.10±1051
	72 H	0.97	2.57	517.00 204.90±684.70	651.10 446.20±793.20

С					
Space	time	R2	Hill slope	LC 25 CI	LC 50 CI
	24 H	0.91	1.45	1005 778.90±169.90	2350 1488±8084
T.granarium	48 H	0.99	2.60	185.40 58.59±332.00	420.5 262.20±691.90
	72 H	0.97	2.57	139.10 99.23±178.90	245.4 202.80±293.90

#### **3.1.2 Ingestion toxicity:**

After a screening test, different concentrations of carvone, limonene and linalool were applied against *T. granarium* larvae through ingestion. Parallel control groups were also set up. No mortality was observed in the control series.

The corrected mortalities recorded during the contact toxicity tested by carvone ranged from 6.66 % at 12 h to 38.33 % at 48 h for the lowest dose (8  $\mu$ l/ml), and from 68.33% at 12 h to 100% at 48 h for the highest dose (64  $\mu$ l/ml). For limonene, the corrected mortalities ranged from 12 % at 12 h to 36 % at 48 h for the lowest dose (120  $\mu$ l/ml), and from 94% at 12 h to 100 % at 48 h for the highest dose (150 $\mu$ l/ml). Finally, for linalool corrected mortalities ranged from 7.5 % at 12 h to 37.5 % at 48h for the lowest dose (30  $\mu$ l/ml), and from 45% at 12 h to 100 % at 48 h for the highest dose (60  $\mu$ l/ml).

Mortalities increase significantly according to the applied doses of and the time after treatment in *T.granarium* larvae treated by contact. For carvone, at 12 h ( $F_{3,20}=202.3$ ; p<0.0001), 24 h ( $F_{3,20}=181.7$ ; p<0.0001), and 48 h ( $F_{3,20}=252.3$ ; p<0.0001). For limonene, at 12 h ( $F_{3,16}=242.9$ ; p<0.0001), 24 h ( $F_{3,16}=179.6$ ; p<0.0001), and 48 h ( $F_{3,16}=169.2$ ; p<0.0001). Finally, for linalool, at 12 h ( $F_{3,16}=36.86$ ; p<0.0001), 24 h ( $F_{3,16}=48.31$ ; p<0.0001), and 48 h ( $F_{3,16}=81.00$ ; p<0.0001).

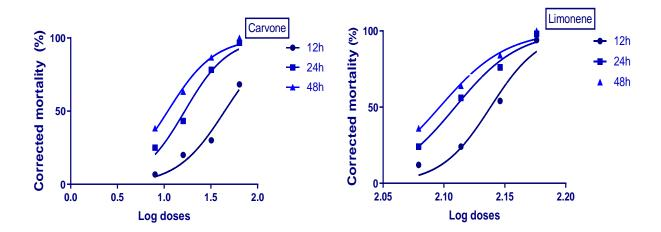
The results indicate that the three bioactive components applied through fumigation exhibit insecticidal activity with a dose-response relationship towards *T. granarium*. The ranking of doses using the Tukey's HSD test reveals the existence of 4 for carvone and limonene with the three periods. For linalool, we have 3 groups in 12, 24h and 4 groups in 48h after treatment.

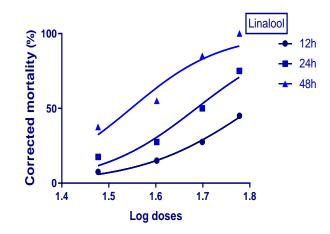
The dose-response curve expressing the percentage of mortality as a function of the logarithm of the applied doses (Fig. 13) allowed for the estimation of lethal concentrations (LC) along with their confidence intervals and HillSlope (Table 7).

**Table 6.** Toxicity of carvone (A) limonene (B) linalool (C) applied through contact ( $\mu$ l/ml of air) on *T*. *granarium* larvae at different periods: Corrected mortality (%) (mean  $\pm$  SEM, n = 4 repetitions of 10 individuals each): Tukey's HSD test.

Α				
dose	8	16	32	64
12 h	6.66±4.44 a	20.00±0.00 b	30.00±3.33 c	68.33±2.77 d
24 h	25.00±5.00 a	43.33±6.66 b	78.33±2.77 c	96.66±4.44 d
48 h	38.33±2.77 a	63.33±4.44 b	86.66±4.44 c	100.00±0.00 d
В	'	1	1	1
dose	120	130	140	150
	120	130	140	150
dose	<b>120</b> 12.00±3.20 a	<b>130</b> 24.00±4.80 b	<b>140</b> 54.00±4.80 c	<b>150</b> 94.00±4.80 d
dose				

С				
dose	30	40	50	60
time	_			
12 h	7.50±3.75 a	15.00±5.00 a	27.50±3.75 b	45.00±5.00 c
24 h	17.50±3.75 a	27.50±7.50 a	50.00±5.00 b	75.00±5.00 c
48 h	37.50±7.50 a	55.50±5.50 b	85.00±5.00 c	100.00±0.00 d





**Figure 13.** Effect of carvone, limonene and linalool applied through contact on *T. granarium* larvae at different periods: Dose-response curve expressing the percentage of corrected mortality as a function of the logarithm of doses.

**Table 7.** Efficacy of Carvone (A) Limonene (B) Linalool (C) applied by contact on *T. granarium* larvae: determination of lethal concentrations and their confidence intervals (95%).

Α					
Space	time	R2	Hill slope	LC 25 CI	C 50 CI
	12 H	0.96	1.69	23.25 8.94±41.87	44.49 28.37±110.20
T.granarium	24 H	0.97	1.86	9.22 3.74±15.19	16.62 10.72±24.00
	48 H	0.98	1.73	5.82 2.74±8.62	10.95 7.52±14.34

В					
Space	time	R2	Hill slope	LC 25 CI	LC 50 CI
	12 H	0.96	21.28	130.60 115.30± ??	137.50 129.60±145.00
T.granarium	24 H	0.98	16.59	120.30 110.50±126.30	128.60 123.20±133.30
	48 H	0.98	15.75	226.60 ??±??	124.90 119.40±129.00

С					
Space	time	R2	Hill slope	LC 25 CI	LC 50 CI
	12 H	0.99	3.65	47.39 44.17±50.34	64.00 59.73±71.84
T.granarium	24 H	0.96	4.20	37.38 23.82±46.17	48.55 41.15±60.03
	48	0.92	4.53	27.69 1.70±38.81	35.28 10.23±44.77

#### 3.2 **Repellent effect:**

-

The results of the repellent potential of carvone, limonene and linalool toward *T. granarium* larvae are presented in Table 8. The percentage of repellence shows an increase based on the applied concentrations and decrease with exposure time with the two bioactive molecules linalool and carvone, but for limonene it shows an increase also with exposure time.

A high rates of repellence (100%), (95%) and (80%) were observed at 1h, 24h and 6h with the highest concentration (24  $\mu$ l/ml) of linalool, limonene and carvone, respectively.

Furthermore, both limonene and linalool are classified in category 5 (Highly repellent). For carvone, it is classified in category 4 (Repellent).

**Table 8.** Percentage (PR) and class (CR) of repellence of carvone, limonene and linalool on *T*. *granarium* larvae.

		Linalool		Limonene		Carvone	
dose	Period	RP	CLASS	RP	CLASS	RP	CLASS
6 ul/ml	30 min	20	Ι	15	Ι	20	Ι
	1 h	30	II	20	I	25	Ι
	3 h	25	П	25	II	30	II
	бh	20	П	40	II	35	II
	12 h	15	Ι	45	III	20	Ι
	24 h	10	Ι	50	III	10	Ι
12ul/ml	30 min	65	IV	40	II	30	II
	1h	75	IV	45	III	35	II
	3h	70	IV	50	III	40	II
	бh	65	IV	55	III	45	III
	12h	50	III	60	III	35	II

	24h	45	III	55	III	25	II
24ul/ml	30 min	95	V	60	III	55	III
	1h	100	V	65	IV	65	IV
	3h	95	V	75	IV	75	IV
	6 h	90	V	80	IV	80	IV
	12 h	85	V	85	V	65	IV
	24 h	75	IV	95	V	55	III

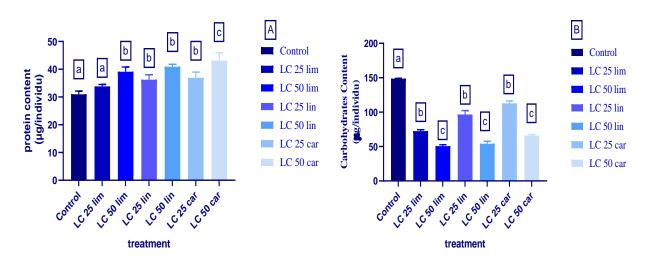
#### 3.3 Effect of the Three Bioactive Molecules on Biochemical Composition:

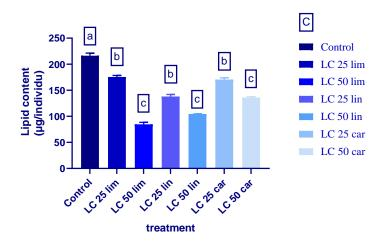
Carvone, limonene and linalool were administered by fumigation to *T. granarium* larvae with two lethal concentrations (CL25 and CL50). Their effects were evaluated on the biochemical composition (energy reserves and proteins) of this species at 72h after treatment.

According to the results presented in Figure 14 (A), a significant increase in total protein content was observed after treatment with both applied concentrations ( $F_{6,14}$ =16.99; p<0.0001). A dose effect was observed (CL25 vs CL50: p=0.0279) in limonene and also for carvone (CL25 vs CL50: p=0.0091). Tukey's HSD test highlights 3 groups of groups.

The results of carbohydrate analysis reveal a significant decrease in the treated groups at CL25 and CL50 ( $F_{6,14}$ = 382.30: p<0.0001) compared to the controls, with a dose effect in the three molecules (CL25 vs CL50: p<0.0001). Tukey's HSD test highlights 3 groups (Fig. 14 B).

The results mentioned in Figure 14 C show a significant decrease in lipid content in the treated groups at CL25 and CL50 ( $F_{6,14}$ = 552.70: p<0.0001) with a dose effect in the three molecules (CL25 vs CL50: p<0.0001). The ranking of means by Tukey's HSD test highlights 3 groups.





**Figure 14.** Effect of carvone, limonene and linalool (CL25 and CL50) applied through fumigation against *T. granarium* larvae on protein content (A), carbohydrate content (B), and lipid content (C) at 72h after treatment (mean  $\pm$  SEM, n=3 repetitions, each consisting of 10 individuals).

#### 3.4 Effect on enzymes of intermediary metabolism:

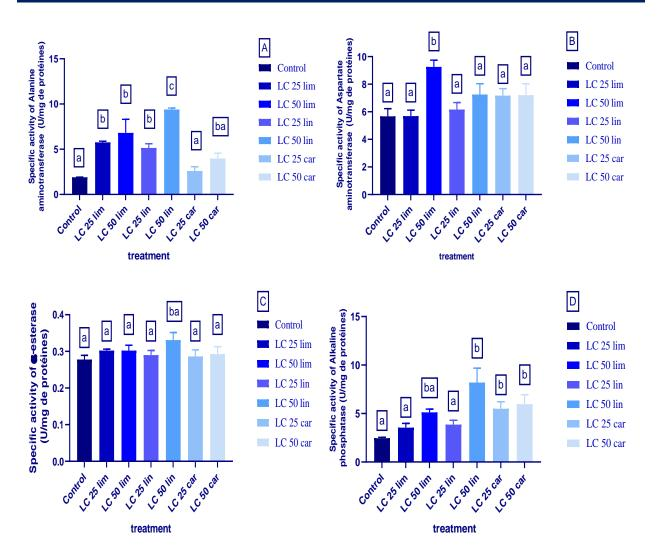
*T. granarium* larvae treated by fumigation with two lethal concentrations of carvone, limonene and linalool (CL25 and CL50), and their effects were evaluated on the specific activity of four enzymatic biomarkers: ALT, ASP, Esterase and ALP.

The results mentioned in Figure 15A show a significant increase in ALT activity in the treated groups ( $F_{6,14}$ = 45.24: p<0.0001). A dose effect was observed just with linalool (CL25 vs CL50: p<0.0001). The ranking of means by Tukey's HSD test highlights 3.

The application of the three bioactive components induced a significant increase in AST activity in the treated groups ( $F_{6,14}$ =12.76: p<0.0001). A dose effect was observed just with limonene (CL25 vs CL50: p<0.0001). The ranking of means by Tukey's HSD test highlights 2 groups (Fig. 15B).

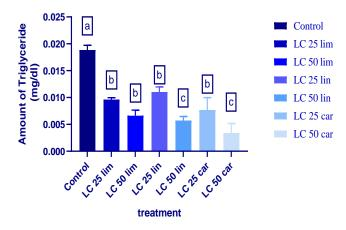
An increase in esterase activity was observed ( $F_{6,14}$ = 3.60: p=0.0224). There is no dose effect in the three applied bioactive components. The ranking of means by Tukey's HSD test highlights 2 groups (Fig. 15C).

ALP activity shows a significant increase in the treated groups at CL25 and CL50 ( $F_{6,14}$ = 17.64: p<0.0001) with a dose effect in linalool (CL25 vs CL50: p=0.0001). The ranking of means by Tukey's HSD test highlights 2 groups (Fig. 15D).



**Figure 15.** Effect of carvone, limonene and linalool (CL25 and CL50) applied through fumigation against T. granarium larvae on enzymatic biomarkers: ALT (A), AST (B), Esterase (C), and ALP (D) at 72h after treatment (mean  $\pm$  SEM, n=3 repetitions, each consisting of 10 individuals).

The results mentioned in Figure 16 show a significant decrease in the amount of triglyceride in the treated groups ( $F_{6,14}$ = 44.68: p<0.0001). A dose effect was observed in linalool (CL25 vs CL50: p=0.0028) and in carvone (CL25 vs CL50: p=0.0157). The ranking of means by Tukey's HSD test highlights 3 groups.



**Figure 16.** Effect of carvone, limonene and linalool (CL25 and CL50) applied through fumigation against *T. granarium* larvae on the amount of triglyceride, at 72h after treatment (mean  $\pm$  SEM, n=3 repetitions, each consisting of 10 individuals).

#### **3.5 Effect on digestive enzymes:**

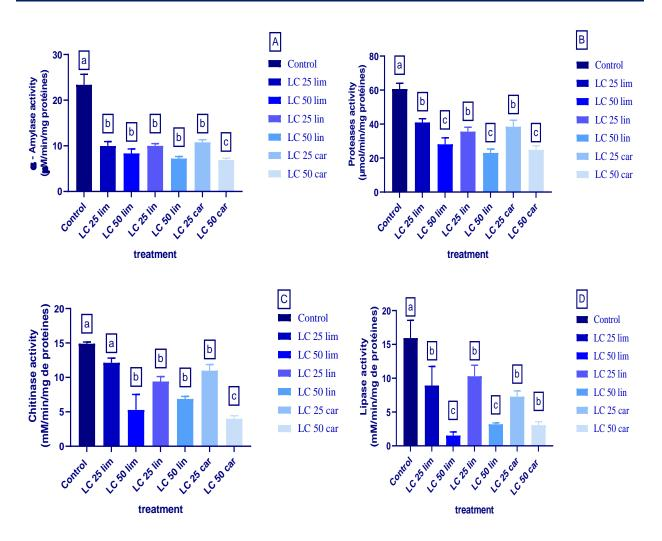
*T. granarium* larvae treated by fumigation with two lethal concentrations of carvone, limonene and linalool (CL25 and CL50),). Their effects were evaluated on the specific activity of four digestive enzymes:  $\alpha$ -amylase, protease, chitinase and lipase.

Regarding the  $\alpha$ -amylase activity, the application of the three bioactive molecules induced a significant decrease in the treated group (F<sub>6,14</sub>= 82.97: p<0.0001) compared to the controls. A dose effect was observed just in carvone (CL25 vs CL50: p= 0.0086). Tukey's HSD test revealed 3 groups (Fig. 17A).

Furthermore, the results of the protease assay revealed a significant decrease in the treated groups at CL25 and CL50 ( $F_{4,16}$ = 54.67: p<0.0001) compared to the controls. A dose effect was observed in limonene (CL25 vs CL50: p=0.0019), in linalool (CL25 vs CL50: p=0.0025) and also in carvone (CL25 vs CL50: p=0.0011). Tukey's HSD test classified the means into 3 groups (Fig. 17B).

The results of the chitinase assay show a significant decrease in chitinase activity in the treated groups at CL25 and CL50 ( $F_{6,14}$ = 44.54: p<0.0001). A dose effect (CL25 vs CL50: p<0.0001) (CL25 vs CL50: p<0.0001) was observed in both limonene and carvone, respectively. However, no dose effect was reported in linalool (CL25 vs CL50: p>0.05) (Fig. 17C). Tukey's HSD test classified the means into three groups.

Finally, the results shown in Figure 17D demonstrate a significant decrease in lipase activity in the treated groups at CL25 and CL50 ( $F_{6,14}$ = 28.71: p<0.0001). A dose effect was observed in limonene (CL25 vs CL50: p=0.0011) and in linalool (CL25 vs CL50: p=0.0017). Tukey's HSD test classified the means into three groups.



**Figure 17.** Effect of carvone, limonene and linalool (CL25 and CL50) applied through fumigation against *T. granarium* larvae on digestive enzymes activity:  $\alpha$ -amylase (A) Protease (B) Chitinase (C) and lipase (D), at 72h after treatment (mean  $\pm$  SEM, n=3 repetitions, each consisting of 10 individuals).



#### IV DISCUSSION.

#### 4.1.Insecticidal activity :

Aromatic plants possess and release fragrant volatile substances in the form of essential oil, gum exudate, oleoresin, and balsam in different parts; thus, the chemical composition of these compounds includes plant-specific properties.

Essential oils are complex substances derived from plants which are mainly composed of aromatic (alcohols, aldehydes, phenols, methoxy compounds, and methylene dioxy derivatives) and aliphatic compounds (lactones, alcohols, acids, acyclic esters or aldehydes, coumarins, and compounds bearing nitrogen and sulfur), hydrocarbon terpenes (isoprenes, monoterpenes, sesquiterpenes, hemiterpenes, diterpenes, triterpenes, and tetraterpenes), and terpenoids (isoprenoids, phenols, alcohols, ketones, aldehydes, acids, esters, and ethers) (Eslahi et al. 2017).

So far, on commercial scale, essential oils have been obtained from 400 plant species belonging to 67 families, and in this respect, Lamiaceae, Asteraceae, and Apiaceae families are at the forefront. Fabaceae, Lauraceae, Rutaceae, Myrtaceae, Cupressaceae, Pinaceae, Zingiberaceae, Burseraceae, and Rubiaceae are also known as important essential oil reserves (Duke et al. 2002; Kalia 2005). Because essential oils and their fractions have various biological properties, they exhibit significant insecticidal activity as well as bactericidal, virucidal, and fungicidal use in the management of various microorganisms (Bakkali et al. 2008). Essential oils contain several volatile compounds that affect the biology and behavior of insects; thus, their insecticidal, repulsive, and deterrent effects can also significantly reduce the reproductive potential of insects (Regnault-Roger 1997; Isman 2000; Karabörklü et al. 2019).

Many essential oil components were tested on the storage pests for various purposes; they exhibit pronounced effectiveness and cause significant insecticidal effects. In our study, carvone, limonene, linalool applied on *T. granarium* were evaluated. Corrected mortality of *T. granarium* treated by fumigation and contact increases according to the applied doses and the time after treatment. Carvone was the most effective among the three applied bioactive molecules. Also, it is noted that ingestion is the most effective method of application against this specie compared to fumigation, but fumigation is still the most practical mode.

Many studies have reported the insecticidal activities of the above components against stored grain pests: Carvone obtained from *Anethum graveolens*, *Carum carvi*, *Coriander sativum* and *Ocimum basilicum* essential oils exhibited excellent potency as a fumigant toxin on *Blattella germanica*, *Callosobruchus maculatus*, *Cryptolestes pusillus*, *Rhyzopertha dominica*, *Sitophilus granaries*, *Sitophilus oryzae* and *Sitophilus zeamais* (Lopez et al. 2008; Yeom et al. 2012; Kim et al. 2013; Mbata and Payton 2013; Yildirim et al. 2013; Herrera et al. 2017; Kordali et al. 2017).

Likewise, essential oil limonene reported in *A. dubia*, *Amomum villosum*, *C. sinensis*, *C. sativum*, *Eucalyptus sp.* and *Z. armatum* proved to be an efficient fumigant toxin on *C. maculatus*, *L. serricorne*, *L. bostrychophila*, *P. interpunctella*, *R. dominica*, *S. oryzae*, *S. cerealella*, *T. castaneum*, *T. confusum*, and *T. putrescentiae* (Prates et al. 1998; Lee et al. 2001, 2018; Tripathi et al. 2003; Stamopoulos et al. 2007; Kim and Lee 2014; Wang et al. 2015a; Chen et al. 2018; Liang et al. 2018; Oyedeji et al. 2020). Similarly, the limonene component found in *C. sinensis* and *C. sativum* plants showed effective contact toxicity on *C. maculatus*, *P. interpunctella*, *R. dominica*, *S. oryzae*, *S. zeamais*, *S. cerealella*, *T. castaneum*, and *T. putrescentiae* (Prates et al. 2018; Vedeji et al. 2020).

Moreover, linalool obtained from Artemisia rupestris, Carum carvi, Citrus sinensis, Coriander sativum, Evodia lenticellata, L. nobilis, L. angustifolia, L. spica, Litsea cubeba, Ocimum basilicum, Origanum majorana, R. ofcinalis, S. lavandulifolia, T. quinquecostatus, T. vulgaris, T. zygis, and Z. bungeanum essential oil displayed effective fumigant toxicity on Callosobruchus maculatus, C. pusillus, L. serricorne, L. bostrychophila, Plodia interpunctella, R. dominica, S. granarius, S. oryzae, S. zeamais, Sitotroga cerealella, T. castaneum, T. confusum, and T. putrescentiae (Lopez et al. 2008; Yang et al. 2014; Rozman et al. 2007; Stamopoulos et al. 2007; Mbata and Payton 2013; Kim and Lee 2014; Kordali et al. 2017; Cao et al. 2018; Lee et al. 2018a, b; Kheloul et al. 2020; Lu et al. 2021; Liang et al. 2022). Besides, the linalool addressing C. sinensis, C. sativum, L. cubeba, O. basilicum, and S. lavandulifolia also demonstrated important contact toxicity on C. maculatus, L. serricorne, L. bostrychophila, P. interpunctella, S. zeamais, S. cerealella, T. castaneum, and T. putrescentiae (Kim and Lee 2014; Yang et al. 2014; Lee et al. 2014; Jang et al. 2017; Cao et al. 2018; Lee et al. 2018a, b, and Oyedeji et al. 2020).

31

#### 4.2 Repellent activity:

In recent decade, there has been great interest in research on behavioral manipulation of insects as an alternative to broad-spectrum insecticide application for crop protection (da Camara et al. 2015). Essential oil components have direct toxic effect such as contact, ingestion, and fumigation, as well as repellent and deterrent effect on insects (Akhtar et al. 2010). Repulsion is a defense mechanism exerted by plants against insects (Jayakumar et al., 2017). This physiological phenomenon can be used to drive away these pests from the treated materials. Repellent substances act locally or at a distance, preventing an insect from flying, landing, or biting an animal or human (Blackwell et al., 2003; Nerio et al., 2009; Ebadollahi et al., 2013). This activity is linked to the active ingredients and the chemical constituents of oils (Damalas & Eleftherohorinos, 2011).

Our findings demonstrate that linalool, limonene and carvone exhibit a high rates of repellence (100%), (95%) and (80%) at 1h, 24h and 6h respectively, with the highest concentration (24  $\mu$ l/ml).

Previous results have revealed the repellent power of a wide range of essential oils and their constituents. Linalool found in Aframomum melegueta, E. lenticellata, and L. spica has significant repellent effect on L. serricorne, L. bostrychophila, R. dominica, T. castaneum, and T. confusum (Ukeh and Umoetok 2011; Cao et al. 2018; Kheloul et al. 2019). Cao et al. (2018) reported that linalool showed 76 and 84% repellency (Class IV) on L. serricorne at high concentrations (78.63 and 15.83 nL cm-2) and at 2 h. Some other studies reported that limonene found in Amomum villosum, Artemisia dubia, Atalantia guillauminii, Baccharis reticularia and Litsea cubeba essential oil showed important repellent activity on Lasioderma serricorne, Liposcelis bostrychophila and Tribolium castaneum (Yang et al. 2014; Liang et al. 2018; Chen et al. 2018; Lima et al. 2021; Pang et al. 2021). Furthermore, the studies conducted by Ojimelukwe & Adler (1999) demonstrated the repellent effect of several constituents, with Zimtaldéhyde (98.53%) being the most effective compared to Eugenol (80%), Thymol (70.39%), Hydroxy-anisol (50.37%), Terpinéol (42.97%), and Menthol (40.74%) against T. confusum. Hence, The repellent potential of phytochemical compounds against pests depends on several factors, such as the oils' chemical composition and the insect's sensitivity (Casida & Quistad, 1995).

#### 4.3 Effect on biochemical composition:

Essential oils and their constituents affect various insect functions, including metabolic, physiological, and behavioral processes (Mann and Kaufman 2012). They can cause biochemical disturbances manifested by an increase or decrease in various metabolites (proteins, carbohydrates, lipids) (Yazdani et al., 2013 ; Dris et al., 2017 ; Gnanamani & Dhanasekaran, 2017).

The results obtained from this study showed that the application of carvone, limonene and linalool by fumigation to *T. granarium* resulted in a general increase in the total proteins levels and a significant decrease in lipids and carbohydrates content.

Proteins are crucial constituents of cells and living systems since the various enzymes responsible for metabolic cascades in organisms are predominantly proteins (Preet & Sneha, 2011). They serve various functions, such as hormonal regulation and enzymatic catabolism; also incorporated into the cellular structure alongside carbohydrates and lipids (Cohen, 2010; Sugumaran, 2010).

The decrease in insect body protein levels indicates a reduction in protein synthesis, limited food assimilation, and decreased amino acid uptake for protein synthesis under insecticide stress conditions (Ribeiro et al., 2001; Vijayaraghavan et al. 2010). In the other hand, the increase in the protein content could be the result of an elevation in tissues metabolic activity to compensate the stress caused by the bioactive molecules through the synthesis of various protein-based regulators involved in regulatory and defense mechanisms in the organism, such as enzymes and hormones. This was shown in previous reports: *R. dominica* treated with *S. molle* (Tine et al. 2021a), *T. granarium* treated with *E. globulus* (Tine et al. 2021b), *R. dominica* (Tine et al. 2017), *Sitophilus granarius* treated with azadirachtin (Guettal et al. 2021a, b) and in *R. dominica* (Bouchagra & Farhi, 2022) and *T. confusum* (Lahmar & Benhadda, 2022) treated with Linalool.

Carbohydrates play a crucial metabolic role in the developmental cycle (Steele 1981) and serve as a vital source of energy. Several investigations revealed that pesticides interfere with carbohydrate metabolism in different species. Some authors have reported elevated carbohydrate contents in some insects, while others have noticed either the opposite or no change. Similar results were reported in *S. granarius* treated with citrus oil and azadirachtin (Guettal 2021a), *T. castaneum* treated with *Agastache foeniculum* EO (Ebadollahi 2013), *S. granarius* treated with *C. limonum* EO (Guettal et al. 2020), *T. granarium* treated with *S. molle* (Tine et al. 2021b), and in *R. dominica* treated with *E. globulus* (Tine et al. 2021a). Under stressful conditions, insects may metabolize more carbohydrates to meet their energy requirements (Yazdeni et al., 2014). This could potentially explain their depletion in treated insect pests. However, the increase in the total body carbohydrates might be because they are unable to assimilate the food thereby increasing the level of carbohydrate in their tissues, or by enhancement of glycogenolysis leading to the hyperglycemia (Sharma et al.2011).

Lipids are also essential components consist of fatty acids, phospholipids, and sterols that are integral to the cell walls of insects and contribute to various other functions (Chapman, 1998). Lipid reserves appear to be the result of a balance between food intake and the energy expenditures necessary for processes such as growth (Beenakkers et al., 1981). Their reduction that induced by the three bioactive ingredients could be due to several mechanisms, including formation of lipoproteins utilized for repair of damaged cell and tissue organelles, direct utilization by cells for energy requirements, increased lipolysis and damage to cellular organization and adipokinetic hormone and other hormones controlling the metabolism of lipid (Steele,1985; Lohar & Wright, 1993). Several studies have shown fluctuation of lipid content in insects treated with different bioinsecticides: *R. dominica* adults treated with menthol (Tine et al. 2023), *S. granarius* treated with Citrus oil (Guettal et al. 2020), azadirachtin (Guettal et al. 2021b) and combination Aza-EO (Guettal et al. 2021a), in *R. dominica* treated with *E. globulus* EO (Tine et al. 2021a), and in *T. granarium* treated with *S. molle* EO (Tine et al. 2021b).

#### 4.4 Effect on intermediary-involved enzymes:

Intermediary metabolism is a complicated phenomenon in which energy is provided for biological activities via several processes, such as detoxification of xenobiotics, etc

Our results revealed an increase in GOT, GPT, Esterase and PAL activities in *T. granarium* larvae treated with carvone, limonene and linalool.

Transamination is a crucial physiological process within insects' bodies, responsible for synthesizing proteins necessary for diverse functions (Chapman et al., 2013). Additionally, it

plays a pivotal role in the energy processes of insects, including the conversion of alanine to proline (Hakkak et al., 2018; Sugecti and Büyükgüzel 2018). ALT catalyzes the two parts of the alanine cycle in proline metabolism, while AST facilitates the conversion of aspartate and  $\alpha$ ketoglutarate to oxaloacetate and glutamate, both of them are found in the hemolymph and fat bodies of insects (Nation, 2008). They are released in the hemolymph of insects only when the cells are damaged or destroyed (Abo El Makarem et al. 2015; Pradel and Albert 2021). Their elevated activities could suggest a higher protein content, potentially facilitating the use of amino acids for tissue development, excretion, and energy requirements. The surplus proteins need to be stored in fat bodies, and any excess amounts must be excreted due to their detrimental effects. However, Decreased alanine aminotransferase activity may be due to a lack of energy supply through proline or the need for amino acids due to tissue damage caused by the compounds used (Goharrostami et al. 2022). Our results agreed with other findings on the effect of some plant essential oils on GOT and GPT activities (Abdel-Latif and Al Moajel 2004; Arshad et al. 1999; Hassan 2002; Tabassum et al. 1994). However, decreased enzymatic activity of transaminases was reported in *Helicoverpa armigera* fed on a diet containing  $\beta$ -cytosterol (Mishra et al. 2020) and in in Tribolium castaneum treated with Wedelia trilobata and Melissa ofcinalis EOs (Khater and El-Shafey 2015).

ALP hydrolyse phosphate groups of several molecules, including nucleotides, proteins, and alkaloids in alkaline and acidic conditions through dephosphorylation. Several phenomena, such as efficiency of digestion and transportation of nutrients in the midgut as well as hemolymph, significantly affect the activity of this enzyme (Zibaee et al., 2011). The induction of this enzyme in our study agrees with the results of Mardani-Talaee et al. (2014) and disagrees with other found: *G. pyloalis* larvae treated with thyme EO, thymol, and carvacrol (Goharrostami et al. 2022), and *E. kuehniella* treated with *Teucrium polium* EO and  $\alpha$ -pinene (Shahriari et al. 2019). In these latter, the lack of digestive function and decreased metabolism caused by a decrease in the release of phosphate groups for the production of energy can be indicated by a drop in the activity of ALP (Selin-Rani et al. 2016; Senthil-Nathan 2006).

Esterases play a crucial role in the metabolism of insects. They are enzymes that catalyze the hydrolysis of ester bonds, which are found in various compounds, including insecticides, pheromones, and other endogenous substances. The primary function of esterases in insects is

the detoxification and elimination of foreign compounds, including insecticides, by breaking them down into less toxic or inactive forms. This enzymatic activity is essential for the development of resistance to insecticides, as certain esterases can effectively metabolize and degrade these chemicals, rendering them ineffective. Esterases also have roles in the regulation of physiological processes, such as hormone metabolism, pheromone production, and lipid metabolism. Additionally, they are involved in the regulation of neurotransmitters and neurotransmission, making them significant players in insect physiology and behavior. However, terpenes are known to compete for the active site of the compounds to be detoxified and thus reduce the activity of these enzymes (Khosravi et al. 2013a; War et al. 2014; Tarigan et al. 2016; Oftadeh et al. 2020).

Excess calories are often stored in the form of triacylglycerol or glycogen (Cohen, 2018). TAGs are packed into lipid droplets in the cytosol. These organelles undergo active biogenesis and maturation. At the time of need, such as during stress, caloric restriction or starvation, TAGs are hydrolyzed to generate energy (Walther and Farese, 2012), which explains the reduction of the amount of triglyceride in treated *T. granarium* larvae in our study.

#### 4.5 Effect in digestive enzymes:

Digestion is a vital process, where insects transform complex macromolecules from their diet into smaller, more manageable forms that can be absorbed by the epithelial cells of their midgut. This intricate process heavily relies on specific enzymes that are tailored to the various types of food they consume. If there is any disruption or impairment in the activity of these enzymes, insects become unable to effectively extract the essential nutrients required to meet their biological needs. Furthermore, this decrease in the ability to utilize nutrients can have consequences on energy conversion essential for biomass production and induction of enzymes activity required for detoxification purposes (Tanzubil & McCaffery, 1990; Senthil-Nathan & Kalaivani, 2005).

Proteins, carbohydrates, and lipids constitute the majority of food macromolecules, hydrolyzed by proteases, amylases, and lipases, respectively. In this study, exposure of *T. granarium* larvae to sublethal doses of carvone, limonene and linalool, reduced digestive enzyme activities, suggested the reduced phosphorous liberation for energy metabolism and decreased rate of metabolism and rate of metabolite transportation.

These results are consistent with previous studies which were demonstrated the reduction of  $\alpha$ amylase, proteases, lipases and chitinase activities in pests such as: *R. dominica* treated with *Lavandula angustifolia* EO (Sayada et al. 2021a), *Trogoderma granarium* treated with *Eucalyptus globulus* EO (Tine et al. 2021a), and *R. dominica* treated with *Schinus molle* EO (Tine et al. 2021b).

 $\alpha$ -Amylases (EC 3.2.1.1) endo-digestive enzyme that catalyzes the endohydrolysis of long a-1,4glucan chains such as starch and glycogen which are the storage carbohydrates forms (Terra and Ferriera, 2005; Shekari et al. 2008). It converts starches into maltose (disaccharide) and glycogen into glucose. Our result is consistent with previous studies which were demonstrated the reduction of  $\alpha$ -amylase activities in pests such as *E. kuehniella* (Shahriari et al. 2017), *Ectomyelois ceratoniae* (Ramzi et al. 2014), *Glyphodes pyloalis* (Yazdani et al. 2013), *Pieris rapae* (Hasheminia et al. 2011) after treatment with botanical toxins.

Different types of proteases are necessary because the amino acid residues vary along the peptide chain (Terra & Ferriera, 2005). There are three subclasses of proteinases involved in digestion classified according to their active site group (and hence by their mechanism): serine, cysteine, and aspartic proteinases. Studies by Johnson et al. (1990), Senthil-Nathan et al. (2006) and Zibaee and Bandani (2010a) inferred that botanical insecticides may interfere with the production of certain types of proteases and disable them to digest ingested proteins. Similar results have been reported in *Periplaneta americana* (Paranagama et al. 2001) and *G. pyloalis* (Khosravi and Sendi 2013) treated with azadirachtin, in *T. granarium* larvae treated with *E. globulus* EO (Tine et al. 2021a), in *R. dominica* treated by *S. molle* EO (Tine et al. 2021b), and *Lavandula angustifolia* (Sayada et al. 2021a).

Lipases (EC 3.1.1) are enzymes that preferentially hydrolyze the outer links of fat molecules, they play a very important role in the storage and mobilization of lipids. These enzymes are also involved in several physiological processes such as reproduction, growth, and defense against pathogens (Lemaitre and Miguel-Aliaga 2013). Although, there are a few studies on insect digestive lipases but the enzyme activity significantly changes due to using botanical insecticides. Senthil Nathan et al. (2006) showed that treating *Cnaphalocrocis medinalis* (Guenee) (Lepidoptera: Pyralidae), the rice leaffolder, with Btk, NSKE and VNLE (azadirachtin and neem components) sharply decreased the activity level of lipase in the midgut. Zibaee et al.

(2008b) found inhibition of lipase activity in the midgut of *Chilo suppressalis* Walker (Lepidoptera: Pyralidae) when they add *A. annua* extract to enzyme samples in vitro. Zibaee & Bandani (2010a) found similar results when adults of *E. integriceps* fed on food containing *A. annua* extract. Similar observations were noted in *T. granarium* larvae treated with *E. globulus* EO (Tine et al. 2021a) and *R. dominica* exposed to *S. molle* EO (Tine et al. 2021b).

Insects produce chitin, a widespread biopolymer found in nature. It serves as a major component of the insect cuticle, forming its exoskeleton. Additionally, chitin is present in the peritrophic matrix, a layer that shields the midgut of insects from pathogens and toxins (Merzendorfer & Zimoch, 2003). Chitinases are enzymes that play a crucial role in breaking down the glycosidic bonds of chitin molecules during the growth processes of insects. Specifically, they target and hydrolyze the  $\beta$ -(1-4) bonds of N-acetyl- $\beta$ -D-glucosamine residues (Merzendorfer & Zimoch, 2003), contributing to the formation and degradation of the protective peritrophic membrane in the insect's intestinal epithelium (Shen & Jacobs-Lorena, 1997). Inhibiting chitinases shows promise as a pathway for developing novel bioinsecticides and serves as an interesting target for alternative methods of controlling crop pests, reducing reliance on conventional pesticides (Saguez, 2007). Our findings demonstrate that the three applied bioactive molecules effectively reduces chitinase activity. Similar results have been reported in studies where larvae and adult males and females of *D. melanogaster* were treated with azadirachtin (Bezzar, 2016), larvae of *T*. granarium treated with the essential oil of E. globulus (Brahmi & Yousfi, 2021), T. confusum treated with E. globulus oil and Eucalyptol (Debab & Mesloub, 2022), R. dominica treated with Schinus molle (Soltani & Abes, 2022) and with menthol (Trad & Tine, 2022).



# V. CONCLUSION AND PERSPECTIVES.

The work carried out allowed us to evaluate the effect of three bioactive molecules, carvone, limonene and linalool on one of the most hundred hazardous grain pests in the world, *T. granarium* larvae. Their effects were tested on various aspects: toxicity, biochemical composition, enzymatic biomarkers, and digestive enzymes.

Toxicological assays conducted through fumigation and ingestion helped to determine the lethal concentrations (LC25 and LC50). The applied bioactive ingredients exhibited an insecticidal effect with a dose-response relationship. Moreover, ingestion was found to be the most effective mode of application compared to fumigation. The repellency test revealed their repulsive potentials towards this specie.

The study of the biochemical composition demonstrated that when we applied these components through fumigation, they induce depletion of energy reserves and a significant increase of protein content in *T. granarium*.

The applied doses of each molecule (LC25 and LC50) on *T. granarium* larvae appear to affect the enzymatic biomarkers relatively, leading to an increase in alkaline phosphatase, Glutamate Pyruvate Transaminase (GPT), and Glutamate-Oxaloacetate Transaminase (GOT). Lastly, the evaluation of an oxidative stress biomarker indicates that the three molecules cause no change in esterase activity in the treated groups compared to the control groups.

The specific activities of digestive enzymes are also disturbed under the influence of carvone, limonene and linalool showing a significant decrease in  $\alpha$ -amylase, chitinase, lipase, and protease activity.

As a future perspective, we recommend:

- Evaluate the effect of carvone, limonene and linalool on the development and the reproductive potential of *T. granarium*.
- Targeting other pests to broaden the spectrum of action of the three applied components.
- Determine the persistence of these molecules and their combined effect.
- Finally, we suggest conducting pilot trials in storage warehouses to better assess the effectiveness of this in-situ treatment.



# VI. ABSTRACT

Plant-derived insecticides such as plant essential oils and their extracts or components have been an important component that integrates into many agricultural control methods.

This present study aims to evaluate the insecticidal activity of three bioactive molecules, carvone, limonene, and linalool against a pest specie, The khapra beetle, *Trogoderma granarium* (Everts) (Coleoptera: Dermestidae). Effects were examined on mortality, enzymes of intermediary metabolism (ALP, ALT and AST), nutritional reserves, digestive enzymes, and oxidative stress biomarker.

Toxicological tests revealed the insecticide activity of these ingredients with a dose-response relationship. Ingestion was the most effective mode of application compared to fumigation and carvone was the most effective treatment compared to other molecules. In addition, the obtained results revealed an increase in the percent repellency as a function of concentrations.

The biochemical study shows that the treatments increase the protein content and decrease the energy reserves.

Moreover, they activate enzymes of intermediary metabolism via an increase in Alanine aminotransferase (ALT), Aspartate transaminase (AST) and alkaline phosphatase (ALP). They also reduce the amount of triglyceride in treated *T. granarium* larvae.

Furthermore, the three bioactive compounds also disrupt the activity of digestive enzymes in treated larvae compared to controls. Indeed, the treatments reduce the specific activity of  $\alpha$ -amylase, chitinase, protease, and lipase.

Finally, Future investigations are necessary for practical use of compounds as novel insecticides, because of their effect on various physiological targets on insects, which delay their resistance evolution.

**Keywords:** Bioactive molecules, *Trogoderma granarium*, Toxicity, Biochemical composition, physiological parameters, digestive enzymes

#### **Resume:**

Les insecticides d'origine végétale tels que les huiles essentielles des plantes, leurs extraits et leurs composants bioactives sont des éléments importants intégrés à des nombreuses méthodes de lutte agricole.

Cette étude vise à évaluer l'activité insecticide de trois molécules bioactives, carvone, limonène et linalol, contre une espèce de ravageur, le coléoptère khapra, *Trogoderma granarium* (Everts) (Coleoptera: Dermestidae). Les effets ont été examinés sur la mortalité, les enzymes du métabolisme intermédiaire (ALP, ALT et AST), les réserves nutritionnelles, les enzymes digestives et sur un biomarqueur du stress oxydatif.

Les tests toxicologiques ont révélé l'activité insecticide de ces ingrédients avec une relation doseréponse. L'ingestion était le mode d'application le plus efficace par rapport à la fumigation, et le carvone était le traitement le plus efficace par rapport aux autres molécules. De plus, les résultats obtenus ont révélé une augmentation du pourcentage de répulsion en fonction des concentrations.

L'étude biochimique montre que les traitements augmentent la teneur en protéines et diminuent les réserves d'énergie. De plus, ils activent les enzymes du métabolisme intermédiaire par une augmentation de l'alanine aminotransférase (ALT), de l'aspartate transaminase (AST) et de la phosphatase alcaline (ALP). Ils réduisent également la quantité de triglycérides dans les larves traitées de *T. granarium*.

De plus, les trois composés bioactifs perturbent également l'activité des enzymes digestives chez les larves traitées par rapport aux témoins. En effet, les traitements réduisent l'activité spécifique de l'α-amylase, de la chitinase, de la protéase et de la lipase.

Enfin, des investigations futures sont nécessaires pour l'utilisation pratique des composés en tant que nouveaux insecticides, en raison de leur effet sur diverses cibles physiologiques chez les insectes, ce qui retarde leur résistance.

**Mots-clés** : Molécules bioactives, *Trogoderma granarium*, Toxicité, Composition biochimique, Paramètres physiologiques, Enzymes digestives

# ملخص:

مبيدات الحشرات المشتقة من النباتات مثل الزيوت الأساسية، مستخلصاتها ومكوناتها النشطة بيولوجيًا تعتبر عنصرا مهما يتكامل مع العديد من أساليب مكافحة الأفات الزراعية.

تهدف هذه الدراسة إلى تقييم النشاط المبيد للحشرات لثلاثة جزيئات حيوية هي الكارفون، الليمونين و اللينالول ضد نوع من الآفات وهو خنفساء الخابرا (everts) Trogoderma granarium .تم دراسة تأثير هم على الوفيات، إنزيمات عملية الايض ( ALT،ALP ، AST ) ،الاحتياطات الغذائية ، الإنزيمات الهاضمة ومؤشر التوتر الأكسيدي.

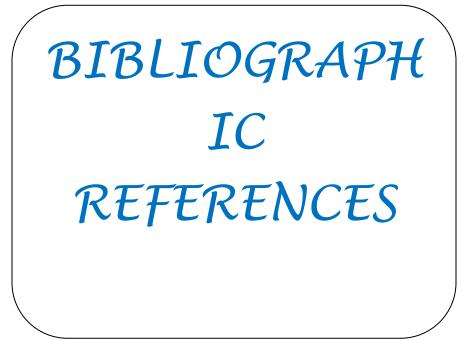
أظهرت اختبارات السمية النشاط المبيد لهذه المكونات مع وجود علاقة الجرعة والاستجابة. الابتلاع هو الطريقة الأكثر فعالية مقارنة بالتدخين والكارفون هو العلاج الأكثر فعالية مقارنة بالجزيئات الأخرى بالإضافة إلى ذلك أظهرت نتائج اختبار التنافر القوة الطاردة لهذه العلاجات.

تظهر الدراسة البيوكيميائية أن تطبيق هذه الجزيئات يزيد من محتوى البروتين ويقلل من الاحتياطات الطاقية. بالإضافة إلى ذلك فإنها تنشط إنزيمات الايض الوسيطة المتمثلة في (ALT), (AST) و (ALP) . كما أنها تقلل من كمية الدهون لدى يرقات T. granarium المعالجة .

علاوة على ذلك تعمل الجزيئات الثلاثة الحيوية المفعول على تعطيل أنشطة الإنزيمات الهضمية المتمثلة في الالفا اميلاز ,الكيتناز , البروتيازو الليباز لدى اليرقات المعالجة مقارنة بالشواهد .

و أخيرا، تعد الدراسات المستقبلية ضرورية للاستخدام العملي للمركبات النشطة بيولوجيًا كمبيدات حشرية جديدة , نظرا لتأثيرها على العديد من المؤشرات الحيوية الفيزيولوجية في الحشرات , مما يؤخر مقاومتها .

ا**لكلمات المفتاحية**: جزيئات نشطة بيولوجيًا، Trogoderma granarium، سمية، تركيب بيوكميائي، مؤشرات فيزيولوجية، إنزيمات هضمية.



#### **VII. BIBLIOGRAPHIC REFERENCES**

- Abbott, W. B. (1925). A method of computing the effectiveness of an insecticide. Journal of Economic Entomology. 18(2): 265-267.
- Abdel-Latif, AM., Moajel, NH .(2004). Some biochemical efects of natural mint oil on some species of stored grain pests. Mansoura the Journal of Agricultural Science 9(9).
- Abo, El Makarem, HE., El Kholy, S., Abdel-Latif, AI., Seif, A .(2015). Physiological and biochemical effects of some essential oils on the granary weevil, *Sitophilus granarius* (L) (Coleoptera: Curculionidae). Egyptian Journal of Experimzntal Biology 11(2):117–12.
- Aciole, S. D., Piccoli, C. F., Costa, E. V., Navarro-Silva, M. A., Marques, F. A., Sales Maia, B. H., ... & Rebelo, M. T. (2011). Insecticidal activity of three species of Guatteria (Annonaceae) against *Aedes aegypti* (Diptera: Culicidae). Revista Colombiana de Entomología, 37(2), 262-268.
- Ahmedani, M. S., Haque, M. I., Afzal, S. N., Naeem, M., Hussain, T.& Naz, S.(2011).
  Quantitative losses and physical damage caused to wheat kernel (*Triticum aestivum* L.)
  by khapra beetle infestation. Pakistan Journal of Botany. 43(1): 659-668.
- Ahmedani, MS., Khaliq, A., Tariq, M., Anwar, M., Naz, S. (2007). Khapra beetle (*Trogoderma granarium* Everts): A serious threat to food security and safety. Pakistan Journal of Agricultural 44:481–493.
- Akhtar Y., Yu, Y., Isman, MB., Plettner, E .(2010). Dialkoxybenzene and dialkoxyallylbenzene feeding and oviposition deterrents against the cabbage looper *Trichoplusia ni*: potential insect behavior control agents. Journal Agricultural Food Chemistry 58(8):4983–499.
- Ali, A., M, Mohamed, D., S., Shaurub, E. H. & Elsayed, A. M. (2017). Antifeedant activity and some biochemical effects of garlic and lemon essential oils on *Spodoptera littoralis* (Boisduval)(Lepidoptera: Noctuidae). Journal of Entomology and Zoology Studies. 5(3): 1476- 1482. -223.
- Appert, J. (1985). Le stockage des produits vivriers et semenciers. v. 1: Degats, pertes et moyens de stockage.-v. 2: Lutte contre les ravageurs, hygiene du stockage.

- Arctander, S. (1994). Perfume and Flavor Chemicals (Aroma Chemicals). Allured Publishing Corporation; Carol Stream, Illinois.
- Arshad, M., Hasan, SN., Kham, MF., Akhtar, K., Khan, FX. (1999). Comparative toxicological studies of RBa (neem extract) and (permethrin + bioallethrin) against *Sitophilus oryzae* with reference to their effects on oxygen consumption and GOT, GPT activity. Turkish Journal of Zoology 22:307–310.
- Aryani, D. S. &Auamcharoen, W. (2016). Repellency and contact toxicity of crude extracts from three Thai plants (Zingiberaceae) against maize grain weevil, *Sitophilus zeamais* (Motschlusky) (Coleoptera : Curculionidae). Journal of Biopesticides. 9(1): 52-62.
- Athanassiou, C.G., Kavallieratos, N.G., Boukouvala, M.C. (2016). Population growth of the khapra beetle, *Trogoderma granarium* Everts (Coleoptera: Dermestidae) on different commodities. Journal Stored Products Research. 69, 72–77.
- Athanassiou, C.G., Kavallieratos, N.G., Boukouvala, M.C., Mavroforos, M.E., Kontodimas, D.C. (2015). Efficacy of alpha-cypermethrin and thiamathoxam against *Trogoderma granarium* Everts (Coleoptera: Dermestidae) and *Tenebrio molitor* L. (Coleoptera: Tenebrionidae) on concrete. Journal Stored Products Research. 62, 101–107.
- Bakkali, F., Averbeck, S., Averbeck D., Idaomar, M. (2008). Biological effects of essential oils-A review. Food Chemistry Toxicology 46(2):446–475.
- Beenakkers, A. M., Van der Horst, D. J. & Van Marrewijk, W. J. (1985). Insect lipids and lipoproteins, and their role in physiological processes. Progress in Lipid Research. 24(1): 19-67.
- Bergmeyer, H. U., Horder, M. & Rey, J. (1986). Approved recommendation on IFCC methods for the measurement of catalytic enzymes. Part 3: IFCC method for alanine aminotransferase. Journal of Clinical Chemistry and Clinical Biochemistry. 24: 481-495.
- Bezzar, R. (2016). Effets d'un biopesticide, l'azadirachtine, sur un modèle de référence, Drosophila melanogaster (Diptera) : Toxicité, Développement et Digestion. Thèse de Doctorat en Sciences biologique. Biologie Animale, Université Larbi Tébessi, Tébessa. 101p.

- Bhumi, T., Urvi, C., & Pragna, P. (2017). Biopesticidal potential of some plant derived essential oils against the stored grain pests. International Journal of Zoological Investigations, 3(2), 188-197.
- Blackwell, A., Stuart, A.E. & Estambale, B.A. (2003). The repellant and antifeedant activity of oil of *Myrica gale* against *Aedes aegypti* mosquitoes and its enhancement by the addition of salicyluric acid. Proceedings of the Royal College of Physicians of Edinburgh. 33: 209-214.
- Bouchagra, D & Farhi, F. (2022). Effets des extraits d'une plante aromatique, la Lavande sur le comportement et la biochimie d'un ravageur des stocks. Mémoire de Master en Ecophysiologie Animale, Université Larbi Tébessi, Tébessa. 50p.
- Boughdad, A., Elkasimi, R., & Kharchafi, M. (2011). Activité insecticide des huiles essentielles de Mentha sur *Callosobrochus maculatus* (F) (Coleoptera, Bruchidae). In AFPP– Neuvième Conférence Internationale sur les ravageurs en Agriculture. Montpellier. 26 : 27.
- Bouyahya, A., Et-Touys, A., Abrini, J., Talbaoui, A., Fellah, H., Bakri, Y., Dakka, N. (2017a). Lavandula stoechas Essential Oil from Morocco as Novel Source of Antileishmanial, Antibacterial and Antioxidant Activities. Biocatalysis and Agricultural Biotechnology Journal. 12, 179–184.
- Bouyahya, A., Et-Touys, A., Bakri, Y., Talbaui, A., Fellah, H., Abrini, J., Dakka, N. (2017b). Chemical Composition of Mentha pulegium and Rosmarinus officinalis Essential Oils and Their Antileishmanial, Antibacterial and Antioxidant Activities. Microbial Pathogenesis Journal. 111, 41–49.
- Bouyahya, A., Dakka, N., Talbaoui, A., Et-Touys, A., El-Boury, H., Abrini, J., Bakri, Y. (2017c). Correlation between Phenological Changes, Chemical Composition and Biological Activities of the Essential Oil from Moroccan Endemic Oregano (Origanum compactum Benth). Industrial Crops and Products Journal. 108, 729–737.
- Bouyahya, A., Belmehdi, O., El Jemli, M., Marmouzi, I., Bourais, I., Abrini, J., Faouzi, M.E.A., Dakka, N., Bakri, Y.(2019). Chemical Variability of *Centaurium erythraea* Essential Oils at Three Developmental Stages and Investigation of Their in Vitro Antioxidant, Antidiabetic, Dermatoprotective and Antibacterial Activities. Industrial Crops and Products.132, 111–117.

- Bouyahya, A., El Omari, N., Elmenyiy, N., Guaouguaou, F.-E., Balahbib, A., El-Shazly, M., Chamkhi, I. (2020a). Ethnomedicinal Use, Phytochemistry, Pharmacology, and Toxicology of Ajuga iva (L.) Schreb. Journal of Ethnopharmacology. 258, 112875.
- Bouyahya, A., Chamkhi, I., Guaouguaou, F.-E., Benali, T., Balahbib, A., El Omari, N., Taha, D., El-Shazly, M., El Menyiy, N. (2020b). Ethnomedicinal Use, Phytochemistry, Pharmacology, and Food Benefits of Thymus capitatus. Journal of Ethnopharmacology. 259, 112925.
- Bouyahya, A., Lagrouh, F., El Omari, N., Bourais, I., El Jemli, M., Marmouzi, I., Salhi, N., Faouzi, M.E.A., Belmehdi, O., Dakka, N., et al. (2020c). Essential Oils of Mentha viridis Rich Phenolic Compounds Show Important Antioxidant, Antidiabetic, Dermatoprotective, Antidermatophyte and Antibacterial Properties. Biocatalysis and Agricultural Biotechnology Journal. 23, 101471.
- Bouyahya, A., Chamkhi, I., Benali, T., Guaouguaou, F.-E., Balahbib, A., El Omari, N., Taha, D., Belmehdi, O., Ghokhan, Z., El Menyiy, N. (2021). Traditional Use, Phytochemistry, Toxicology, and Pharmacology of Origanum majorana L. Journal of Ethnopharmacology. 265, 113318.
- Bradford, MM. (1976). A rapid and sensitive method for the quantitation of microgram quantities of protein utilizing the principle of protein-dye binding. Analytical Biohemistry Journal 72(1–2):248–254.
- Brahmi, A., & Yousfi, R. (2021). Impact d'une huile essentielle *d'Eucalyptus globulus* sur les larves de *Trogoderma granarium*: Toxicité, Répulsion, Biochimie et Indices nutritionnels, Master. Ecophysiologie Animale. Université Larbi Tébessi Tébessa. 83p.
- Burdock, G. A., & Carabin, I. G. (2004). Generally recognized as safe (GRAS): history and description. Toxicology letters, 150(1), 3-18.
- Burdock, G. A., & Fenaroli, G. (2004). Camphene. Handbook of Flavor Ingredients (eds GA Burdock, G. Fenaroli), 5th Edition, CRC Press, USA, 238-239.
- Cao, JQ., Guo, SS., Wang, Y., Pang, X., Geng, ZF, Du, SS .(2018). Toxicity and repellency of essential oil from *Evodia lenticellata* Huang fruits and its major monoterpenes against three stored-product insects. Ecotoxicology and Environmental Safety 160:342–348.

- Casida, J. E. & Quistad, G. B. (1995). Pyrethrum flowers: Production, chemistry, toxicology, and uses. International Symposium on Pyrethrum Flowers: Honolulu, Hawaii (USA). 48: 613- 614.
- Chapman, RF., Stephen, J., Simpson, A., Douglas, E .(2013). The insects structure and function. Press, Cambridge, Cambridge University.
- Chen, ZY., Guo, SS., Cao, JQ., Pang, X., Geng, ZF., Wang, Y., Zhang, Z.,Du., SS .(2018). Insecticidal and repellent activity of essential oil from *Amomum villosum* Lour and its main compounds against two stored-product insects. International of Journal Food Properties 21(1):2265–2275.
- Cohen, E. (2010). Chapter 2 Chitin Biochemistry: Synthesis, Hydrolysis and Inhibition.
  Advances in Insect Physiology. Academic Press. 38: 5-74.
- Cohen, S. (2018). Lipid Droplets as Organelles. Intenational Review of Cell Molecular Biology 337: 83-110.
- da Camara CA, Akhtar Y, Isman MB, Sefrin RC, Born FS .(2015). Repellent activity of essential oils from two species of Citrus against *Tetranychus urticae* in the laboratory and greenhouse. Crop Protection journal 74:110–115.
- Damalas, C.A. & Eleftherohorinos, I.G. (2011). Pesticide exposure, safety issues, and risk assessment indicators. International Journal of Environmental Research and Public Health. 8(5):1402-19.
- De Carvalho, C. C., & Da Fonseca, M. M. R. (2006). Carvone: Why and how should one bother to produce this terpene. Food chemistry, 95(3), 413-422.
- Debab, A., & Mesloub, A. (2022). Efficacité comparée d'une molécule bioactive et d'une huile essentielle vis-à-vis d'un ravageur des denrées stockées. Mémoire de Master en Ecophysiologie Animale, Université Larbi Tébessi, Tébessa. 93p.
- Degri, M.M., Zainab, J.A. (2013). A study of insect pest infestations on stored fruits and vegetables in the northeastern Nigeria. Intnational Journal of Science and Nature. 4, 646–650.
- Dris, D., Tine-Djebbar, F., Bouabida, H. & Soltani, N. (2017). Chemical composition and activity of an *Ocimum basilicum* essential oil on *Culex pipiens* larvae: Toxicological, biometrical and biochemical aspects. South African. Journal of Botany. 113: 362-369.

- Duchateau, G., Florkin, M. (1959). Sur la tréhalosémie des insectes et sa signification.
  Archives of Physiology and Biochemistry 67(2):306–314
- Duke, JA., Bogenschuz-Godwin, MJ., du Cellier J, Duke PK .(2002). Handbook of medicinal plants. CRC Press, Boca-Raton.
- Dutra, K., Wanderley-Teixeira, V., Guedes, C., Cruz, G., Navarro, D., Monteiro, A., Agra, A., Neto, CL., Teixeira, A. (2020). Toxicity of essential oils of leaves of plants from the genus Piper with influence on the nutritional parameters of *Spodoptera frugiperda* Smith (Lepidoptera: Noctuidae). Journal Essential Oil Bear Plants 23:213–22.
- **Dwivedi SC, Shekhawat NB. (2004).** Repellent effect of some indigenous plant extracts against *Trogoderma granarium* (Everts). Asian Journal Expremental Sciences 18:47–51.
- **Ebadollahi, A. (2013).** Essential oils isolated from Myrtaceae family as natural insecticides. Annual Research Review in Biology 148–175.
- Ebadollahi, A., Khosravi, R., Sendi, J. J., Honarmand, P. & Amini, R. M. (2013). Toxicity and physiological effects of essential oil from *Agastache foeniculum* (Pursh) Kuntze against *Tribolium castaneum* Herbst (Coleoptera: Tenebrionidae) larvae. Annual Research & Review in Biology. 649-658.
- Ebrahimifar, J., Jamshidnia, A., Sadeghi, R. & Ebadollahi, A. (2021). Repellency of *Ferulago angulata* (Schlecht.) Boiss essential oil on two major stored-product insect pests without effect on wheat germination. International Journal of Tropical Insect Science. 41(1): 217
- Edde, P. A., Eaton, M., Kells, S. A., Phillips, T. W., & Hagstrum, D. W. (2012).
  Biology, behavior, and ecology of pests in other durable commodities. Stored product protection, 45-61.
- El-Saadony, MT., Saad, AM., Elakkad, HA., El-Tahan, AM., Alshahrani, OA., Alshilawi, MS., El-Sayed, H., Amin, SA., Ahmed, AI. (2022). Flavoring and extending the shelf life of cucumber juice with aroma compounds-rich herbal extracts at 4 °C through controlling chemical and microbial fuctuations. Saudi Journal of Biological Sciences 2.
- EPPO. (2011). Normes OEPP/EPPO Standards Data sheets on pests recommended for regulation Fiches informatives sur les organismes recommandés pour réglementation. EPPO Bulletin 41: 407–408.

- Eslahi, H., Fahimi, N., Sardarian, AR .(2017). Chemical composition of essential oils.
  In: Hashemi SMB, Khaneghah AM, Sant'Ana AS (eds) Essential oils in food processing: chemistry, safety and applications. John Wiley & Sons, Oxford.
- Falk Filipsson, A., Bard, J., Karlsson, S., & World Health Organization. (1998).
  Limonene. World Health Organization.
- Fang, R., Jiang, C. H., Wang, X. Y., Zhang, H. M., Liu, Z. L., Zhou, L., ... & Deng,
  Z. W. (2010). Insecticidal activity of essential oil of *Carum carvi* fruits from China and its main components against two grain storage insects. Molecules, 15(12), 9391-9402.
- Fossati, P., & Prencipe, L. (1982). The determination of triglyceride using enzymatic methods. Clinical. Chemistry, 28, 2077-2080.
- Garcia-Carreno, FL., Haard NF.(1993). Characterization of protease classes in langostilla (*Pleuroncodes planipes*) and crayfsh (*Pacifastacus astacus*) extracts. Journal of Food Biochemistry 17(2):97–11.
- German Society for Clinical Chemistry, (1972). Recommendations of the Germann Society for Clinical Chemistry. Standardisation of methods for the estimation of enzyme activities in biological fluids. Experimental basis for the optimized standard conditions. Zeitschrift fuer Klinische Chemie und Klinische Biochemie 10, 281–291.
- Gnanamani, R., & Dhanasekaran, S. (2017). Efficacy of Azadirachta indica leaf extract on the biochemical estimation of a lepidopteran pest *Pericalliaricini* (Lepidoptera: Arctiidae). World Applied Sciences Journal. 35(2) : 177-181.
- Goharrostami, M., Sendi, JJ., Hosseini, R., Mahmoodi, NA .(2022). Chemical composition, toxicity and physiological efects of thyme oil and its two components on *mulberry pyralid* moth. Research Square.
- Goldsworthy, GJ., Mordue, W., Guthkelch, J.(1972). Studies on insect adipokinetic hormones. General and Comparative Endocrinology 18(3):545–551.
- Gong, X., Ren, Y., (2020). Larvicidal and ovicidal activity of Carvacrol, p-cymene, and γ-terpinene from *Origanum vulgare* essential oil against the cotton bollworm, *Helicoverpa armigera* (Hübner). Environmental Sciences and Pollution Research 27:18708–18716.

- Guettal, S., Tine, S., Kaouther, H., Tine-Djebbar F, Soltani, N. (2021). Combined efects of Azadirachtin and *Citrus limonum* essential oil against *Sitophilus granarius:* Toxicity and biological activities. Journal of Pest Science 33(1):78–86.
- Guettal, S., Tine, S., Tine-Djebbar, F., Soltani N .(2021). Repellency and toxicity of azadirachtin against granary weevil *Sitophilus granarius* L. (Coleoptera: Curculionidae).
- Guettal, S., Tine, S., Tine-Djebbar, F., Soltani, N .(2020). Efect of *Citrus limonum* essential oil against granary weevil, *Sitophilus granarius* and its chemical composition, biological activities and energy reserves. International Jounal ofTropical Insect Science 41:1531–1541.
- Hakkak, R., Gauss, C., Bell, A., Korourian, S .(2018). Short-term soy protein isolate feeding prevents liver teatosis and reduces serum alt and ast levels in obese female zucker rats. Biomed 6:55–66.
- Hasheminia, SM., Sendi, JJ., Jahromi, KT., Moharramipour, S .(2011). The efects of *Artemisia annua* L and *Achillea millefolium* L crude leaf extracts on the toxicity, development, feeding efficiency and chemical activities of small *cabbage Pieris* rapae L. (Lepidoptera: Pieridae). Pest Biochemistry and Physiology journal 99(3):24.
- Hassan, HA .(2002). Biological and biochemical studies on the efects of some botanical extracts on cotton leaf worm *Spodoptera littoralis* (Boisd.) (Lepidoptera: Noctuidae). Dissertation, University of Ain Shams.
- Henry, R. J., Chiamori, N., Golub, O. J. & Berkman, S. (1960). Revised spectrophotometric methods for the determination of glutamic-oxalacetic transaminase, glutamic-pyruvic transaminase, and lactic acid dehydrogenase. American Journal of Clinical Pathology. 34(4): 381-398.
- Herrera, JM., Goni, ML., Ganan, NA., Zygadlo JA. (2017). An insecticide formulation of terpene ketones against *Sitophilus zeamais* and its incorporation into low density polyethylene flms. Crop Protection journal 98:33–39.
- Ibrahim, M. A., Kainulainen, P., Aflatuni, A., Tiilikkala, K., & Holopainen, J. K. (2001). Insecticidal, repellent, antimicrobial activity and phytotoxicity of essential oils: with special reference to limonene and its suitability for control of insect pests.
- IFCC. (1986). Method for L-Alanine aminotransferase. Journal of clinic chemistry and Clinic Biochemistry. 24 : 481-495.

- Islam, W., Ahmed M. (2016). Inhibitory effects of organic extracts against *Aspergilus flavus* and their comparative efficacy upon germination of infested rice seeds. PSM Microbiology Journal 1:79–84.
- Islam, W., Awais, M., Noman, A, Wu Z. (2016). Success of bio products against bacterial leaf blight disease of rice caused by *Xanthomonas oryzae* pv. oryzae. PSM Microbiology 1:50–55.
- Isman, MB .(2000). Plant essential oils for pest and disease management. Crop Protection 19:603–608.
- Jayakumar, M., Arivoli, S., Raveen, R. & Tennyson, S. (2017). Repellent activity and fumigant toxicity of a few plant oils against the adult rice weevil *Sitophilus oryzae* Linnaeus 1763 (Coleoptera : Curculionidae). Journal of Entomology and Zoology Studies. 5(2): 324-335.
- Jilani, G., & Saxena, R. C. (1990). Repellent and feeding deterrent effects of turmeric oil, sweetflag oil, neem oil, and a neem-based insecticide against lesser grain borer (Coleoptera: Bostrychidae). Journal of Economic Entomology, 83(2), 629-634.
- Johnson, K. D., Höfte, H. & Chrispeels, M. J. (1990). An intrinsic tonoplast protein of protein storage vacuoles in seeds is structurally related to a bacterial solute transporter (GIpF). The Plant Cell. 2(6): 525-532.
- Kalia, AN. (2005). Text book of industrial pharmacognosy. CBS Publishers and Distributers, New Delhi.
- Kamatou, G. P., & Viljoen, A. M. (2008). Linalool–A review of a biologically active compound of commercial importance. Natural Product Communications, 3(7), 1934578X0800300727.
- Karabörklü, S., & Ayvaz, A. (2023). A comprehensive review of effective essential oil components in stored-product pest management. Journal of Plant Diseases and Protection, 1-33.
- Karabörklü, S., Azizoglu, U., Yilmaz, S., Ayvaz, A., Akdeniz, M .(2019). The chemical composition of *Cyclotrichium origanifolium* essential oil and its insecticidal activity against four stored-product insect pests. Proceeding of the Bulgarian academy of sciences72(6):841–850.

- Kavallieratos, N.G., Athanassiou, C.G., Boukouvala, M.C., Tsekos, G.T. (2019). Influence of different non-grain commodities on the population growth of *Trogoderma granarium* Everts (Coleoptera: Dermestidae). Journal Stored Products Research. 81, 31– 39.
- Kavallieratos, N.G., Karagianni, E.S., Papanikolaou, N.E. (2019). Life history of Trogoderma granarium Everts (Coleoptera: Dermestidae) on peeled barley, peeled oats and triticale. Journal Stored Products Research. 84, 101515.
- Khater, KS., El-Shafey, SN .(2015). Insecticidal effect of essential oils from two aromatic plants against Tribolium castaneum (Herbst) (Coleoptera: Tenebrionidae).
   Egyptian Journal of Biological Pest Control 25:129–134.
- Kheloul, L., Anton, S., Gadenne, C., Kellouche, A.(2020). Fumigant toxicity of Lavandula spica essential oil and linalool on diferent life stages of *Tribolium confusum* (Coleoptera: Tenebrionidae). Journal of Asia-Pacific Entomology 23(2):320–326.
- Kheloul, L., Kellouche, A., Bréard, D., Gay, M., Gadenne, C., Anton, S.(2019).
  Trade-of between attraction to aggregation pheromones and repellent effects of spike lavender essential oil and its main constituent linalool in the four beetle *Tribolium confusum*. Entomologia Experimentalis Applicata journal 167(9):826–834.
- Khosravi, R., Jalali-Sendi J.(2013). Toxicity, development and physiological effect of *Thymus vulgaris* and *Lavandula angustifolia* essential oils on *Xanthogaleruca luteola* (Coleoptera: Chrysomelidae). Journal of King Saud University engineering -Sciences 25:349–355.
- Khosravi, R., Sendi, JJ.(2013). Efect of neem pesticide (Achook) on midgut enzymatic activities and selected biochemical compounds in the hemolymph of lesser mulberry pyralid, *Glyphodes pyloalis* Walker (Lepidoptera: Pyralidae). Journal of Plant Protection Research 53(3).
- Kilani-morakchi, S. (2007). Effets de trois groupes de pesticides sur différents aspects physiologiques des adultes de *Blattella germanica*. Thèse de doctorat en Biologie. Université Badji Mokhtar, Annaba. 232p.
- Kim, SI., Lee, DW. (2014). Toxicity of basil and orange essential oils and their components against two coleopteran stored products insect pests. Journal of Asia-Pacific Entomology 17(1):13–17.

- Kim, SW., Kang, J., Park, IK .(2013). Fumigant toxicity of Apiaceae essential oils and their constituents against *Sitophilus oryzae* and their acetylcholinesterase inhibitory activity. Journal of Asia-Pacific Entomology 6(4):443–448.
- **Kissoum, N., Bensaf-Gheraibia, H., Hamida, ZC., Soltani, N. (2020).** Evaluation of the pesticide Oberon on a model organism *Drosophila melanogaster* via topical toxicity test on biochemical and reproductive parameters. Comparative Biochemistry and Physiology, Part C 228:1086.
- Kordali, Ş., Usanmaz, A., Bayrak, N., Çakır, A .(2017). Fumigation of volatile monoterpenes and aromatic compounds against adults of *Sitophilus granarius* (L) (Coleoptera: Curculionidae). Records Natural Products 11(4):362–373.
- Lahmar, C. & Benhadda, M. (2022). Activité biologique d'une molécule bioactive à l'égard d'un ravageur des denrées stockées. Mémoire de Master en Ecophysiologie Animale, Université Larbi Tébessi, Tébessa. 39p.
- Lee, BH., Choi, WS., Lee, SE., Park, BS .(2001). Fumigant toxicity of essential oils and their constituent compounds towards the rice weevil *Sitophilus oryzae* (L). Crop Protection journal 20(4):317–320.
- Lee, MJ., Lee, SE., Kang, MS., Park, B., Lee, SG., Lee, HS .(2018). Acaricidal and insecticidal properties of *Coriandrum sativum* oils and their major constituents extracted by three different methods against stored product pests. Applied Biological Chemistry journal 1(5):481–488.
- Lee, MJ., Park, JH., Lee, HS .(2018). Acaricidal toxicities and synergistic activities of Salvia lavandulifolia oil constituents against synanthropic mites. Pest Managment Sciences 74:2468–2479.
- Lemaitre, B., Miguel-Aliaga, I .(2013). The digestive tract of *Drosophila melanogaster*. Annual Review of Genetics 47:377–404.
- Liang, JY., An, Y., Hou, ZB., Wang, XD., Zhou, F., Zhang, J., Wang, JL .(2022). Acute toxicity of *Zanthoxylum bungeanum* against two stored product insects and synergistic interactions between two major compounds limonene and linalool. Journal of Environmental Sciences and Health B 57(9):739–744.
- Liang, JY., Guo, SS., Zhang, WJ., Geng, ZF., Deng, ZW, Du, SS., Zhang, J. (2018). Fumigant and repellent activities of essential oil extracted from *Artemisia dubia* and its

main compounds against two stored product pests. Natural Prodct Research 32(10):1234–1238.

- Lima, LA., Ferreira-Sá, PS., Garcia, MD., Jr, Pereira, VLP., Carvalho, JCT., Rocha, L., Fernandes, CP., Souto, RNP., Araújo, RS., Botas, G., Cruz, RAS .(2021).
   Nano-emulsions of the essential oil of *Baccharis reticularia* and its constituents as ecofriendly repellents against *Tribolium castaneum*. Industrial Crops and Products 162:113282.
- Lohar, M. K. & Wright, D. J. (1993). Changes in the lipid content in haemolymph, fat body and oocytes of malathion treated *Tenebrio molitor* L. Adult females. Pakistan Journal of Zoology. 25: 57-57.
- Lopez, MD., Jordan, MJ., Pascual-Villalobos, MJ .(2008). Toxic compounds in essential oils of coriander caraway and basil active against stored rice pests. Journal of Stored Products Research 44(3):273–278.
- Lowe, S., Browne, M., Boudjelas, S., De Poorter, M. (2000). 100 of the world's worst invasive alien species: a selection from the global invasive species database. Invasive Species Specialist Group, Auckland, p 12.
- Lu, XX., Feng, YX., Du, YS, Zheng, Y., Borjigidai, A., Zhang, X., Du ,SS .(2021). Insecticidal and repellent activity of *Thymus quinquecostatus* Celak essential oil and major compositions against three stored-product insects. Chemistry and Biodiversty 18(11):2100374.
- Mann, R., & E Kaufman, P. (2012). Natural product pesticides: their development, delivery and use against insect vectors. Mini-reviews in organic chemistry. 9(2): 185-202.
- Mardani-Talaee, M., Rahimi, V., Zibaee, A .(2014). Efects of host plants on digestive enzymatic activities and some components involved in intermediary metabolism of *Chrysodeixis chalcites* (Lepidoptera: Noctuidae). Journal Entomology and Acarological Research 46:3224.
- Mbata, GN., Payton, ME .(2013). Efect of monoterpenoids on oviposition and mortality of *Callosobruchus maculatus* (F) (Coleoptera: Bruchidae) under hermetic conditions. Journal of Stored Products Research 53:43–47.

- Mc Donald, L. L., Guy, R. H., & Speirs, R. D. (1970). Preliminary evaluation of new candidate materials as toxicants, repellents, and attractants against stored-product insects. USDA Marketing Research Report. 882.
- Merzendorfer, H. & Zimoch, L. (2003). Chitin metabolism in insects: structure, function and regulation of chitin synthases and chitinases. Journal of Experimental Biology. 206(24): 4393- 4412.
- Miller, G. L. (1959). Use of dinitrosalicylic acid reagent for determination of reducing sugar. Analytical chemistry. 31(3) : 426-428.
- Mira, B., Blasco, M., Berna, A., & Subirats, S. (1999). Supercritical CO2 extraction of essential oil from orange peel. Effect of operation conditions on the extract composition. The Journal of supercritical fluids, 14(2), 95-104.
- Mishra, M., Sharma, A., Dagar, VS., Kumar ,S .(2020). Efects of β-sitosterol on growth, development and midgut enzymes of *Helicoverpa armigera* Hubner. Archives of Biological Sciences 72:271–278.
- Morcia, C., Tumino, G., Ghizzoni, R., & Terzi, V. (2016). Carvone (*Mentha spicata* L.) oils. In Essential oils in food preservation, flavor and safety (pp. 309-316). Academic Press.
- Myers, S.W., Hagstrum, D.W. (2012). Quarantine. In: Hagstrum, D.H., Phillips, T.W., Cuperus, G. (Eds.), Stored Product Protection. Kansas State University, Manhattan, KS, pp. 297–304.
- Nagpal, M., Kumar, A. (2012). Grain losses in India and government policies. Quality Assurance and Safety of Crops Foods 4:143–14.
- Nathan, S. S., Hisham, A., & Jayakumar, G. (2008). Larvicidal and growth inhibition of the malaria vector *Anopheles stephensi* by triterpenes from *Dysoxylum malabaricum* and *Dysoxylum beddomei*. Fitoterapia, 79(2), 106-111.
- Nathan, S. S., Kalaivani, K., & Chung, P. G. (2005). The effects of azadirachtin and nucleopolyhedrovirus on midgut enzymatic profile of *Spodoptera litura* Fab. (Lepidoptera: Noctuidae). Pesticide biochemistry and physiology, 83(1), 46-57.
- Nation, JL .(2008). Insect physiology and biochemistry, 2nd edn. CRC Press, UK, London.

- Nerio, L. S., Olivero-Verbel, J. & Stashenko, E. E. (2009). Repellent activity of essential oils from seven aromatic plants grown in Colombia against *Sitophilus zeamais* Motschulsky (Coleoptera). Journal of Stored Products Research. 45(3): 212-214.
- Oftadeh, M,. Jalali-Sendi, J., Ebadollahib, A. (2020). Toxicity and deleterious efects of *Artemisia* annua essential oil extracts on mulberry pyralid (*Glyphodes pyloalis*). Pesticide Biochemistry and Physiology 170:104702.
- Ojimelukwe, P. C. & Adler, C. (1999). Potential of Zimtadehyde, 4-allyl-anisol, linalool, terpineol and other phytochemicals for the control of confused Flour Beetle (*Tribolium confusum J. D. V.*) (Col: Tenebrionidae). Journal of Pest Science. 72: 81-86.
- Oyedeji, AO., Okunowo, WO., Osuntoki, AA., Olabode, TB., Ayo-Folorunso, F
  .(2020). Insecticidal and biochemical activity of essential oil from *Citrus sinensis* peel and constituents on *Callosobrunchus maculatus* and *Sitophilus zeamais*. Pesticide Biochemistry Physiology 168:104643.
- Pang, X., Feng, YX., Qi XJ, Xi C, Du, SS .(2021). Acute toxicity and repellent activity of essential oil from *Atalantia guillauminii* Swingle fruits and its main monoterpenes against two stored product insects. Intnational Journal Food Properties 24(1):304–315.
- Papanikolaou, NE., Kavallieratos, NG., Kondakis, N., Boukouvala, MC., Nika, EP., Demiris, N .(2019). Elucidating fitness components of the invasive dermestid beetle *Trogoderma granarium* Everts (Coleoptera: Dermestidae) at constant temperatures, combining deterministic and stochastic demography. PLoS One 14:e0212182.
- Paranagama, PA., Kodikara KABCH., Nishantha, HMI., Mubarak, AM .(2001).
  Efect of azadirachtin on growth and the activity of the midgut enzymes of cockroach *Periplaneta americana*. Journal of the National Sciences Found Sri Lanka 29(1–2).
- Peana, AT., D'Aquila, PS., Panin, F., Serra, G., Pippia1, P., Moretti MDL. (2002).
  Anti-inflammatory activity of linalool and linalyl acetate constituents of essential oils.
  Phytomedicine, 9, 721-726.
- Pedigo LP, Rice ME. (2014). Entomology and pest management. Waveland Press, Long Grove.
- Pradel, SF., Albert, MS .(2021). Evaluation of the in vivo energy potency of ethanolic extracts and combinations of extracts from the leaves of *Gnetum africanum* Welv. and

*Gnetum buchholzianum* Engl. (Gnetaceae): two plants with hepatic potential and antioxidant protection. Sciences, Technology and Development 23:14–18

- Prates, HT., Santos, JP., Waquil, JM., Fabris, JD., Oliveira, AB., Foster, JE .(1998). Insecticidal activity of monoterpenes against *Rhyzopertha dominica* (F) and *Tribolium castaneum* (Herbst). Journal Stored Products Research 34(4):243–249.
- Preet, S. & Sneha, A. (2011). Biochemical evidence of efficacy of *potash alum* for the control of dengue vector *Aedes aegypti* (Linnaeus). Parasitology Research. 108(6): 1533-1539.
- R.S. Zulaikha, S.I.S. Norkhadijah, S.M. Praveena .(2015). Hazardous ingredients in cosmetics and personal care products and health concern: a review, Public Health Resarch. 5 7–15.
- Rajendran, S. (2005). Detection of insect infestation in stored foods. Advances in Food Nutrition Research 49:163–232.
- Rajendran, S., Sriranjini, V. (2008). Plant products as fumigants for stored product insect control. Journal of Stored Products Research 44:126–13.
- Ramzi, S., Sahragard, A., Zibaee A .(2014). Effects of *Citrullus colocynthis* agglutinin on intermediary metabolism of *Ectomyelois ceratoniae* Zeller (Lepidoptera: Pyralidae). Journal of Asia Pacifc Entomology 17:273–279.
- **Regnault-Roger, C.(1997).** The potential of botanical essential oils for insect pest control. Integrated Pest Management Reviewes 2:15–34.
- Ribeiro, P. F., Johnson, B. K., Crow, M. L., Arsoy, A. & Liu, Y. (2001). Energy storage systems for advanced power applications. Proceedings of the IEEE. 89(12): 1744-1756.
- Rozman, V., Kalinovic, I., Korunic,Z. (2007). Toxicity of naturally occurring compounds of Lamiaceae and Lauraceae to three stored product insects. Journa of Stored Produtcs Research 43(4):349–35.
- **Saguez, J. (2007).** Dérégulation des activités chitinases: vers de nouvelles perspectives de lutte contre les aphides (Doctoral dissertation, Université de Picardie Jules Verne).
- Sayada, N., Tine, S., Soltani, N. (2021). Evaluation of a botanical insecticide, lavender (*Lavandula angustifolia* (M.)) essential oil as toxicant, repellent and antifeedant against

lesser grain borer (*Rhyzopertha dominica* (F.)). Applied Ecology and Environmental Research 20(2):1301–1324.

- Selin-Rani, S., Senthil-Nathan, S., Revathi, K., Chandrasekaran, R., Thanigaivel, A., Vasantha-Srinivasan, P., Ponsankar, A., Edwin, ES., Pradeepa, V .(2016). Toxicity of *Alangium salvifolium* wang chemical constituents against the tobacco cutworm Spodoptera litura Fab. Pest Biochemistry and Physiology 126:92–101.
- Senthil-Nathan, S., Chunga, P.G. & Muruganb, K. (2006). Combined effect of biopesticides on the digestive enzymatic profiles of *Cnaphalocrocis medinalis* (Guenee) (the rice lea folder) (Insecta: Lepidoptera: Pyralidae). Ecotoxicology and Environmental Safety. 64: 382-389.
- Shahriari, M., Sahebzadeh, N., Zibaee, A .(2019). Efects of *Teucrium polium* L. (Lamiaceae) essential oil and α-pinene on the detoxifying and intermediary engaged enzymes of *Ephestia kuehniella* Zeller, 1879 (Lep.: Pyralidae). Acta Agricultural Slovenica 113(2):251–261.
- Shahriari, M., Sahebzadeh, N., Zibaee, A. (2017). Efect of *Teucrium polium* (Lamiaceae) essential oil on digestive enzyme activities and energy reserves of *Ephestia kuehniella* (Lepidoptera: Pyralidae). Invertebrate Survival Journal 14:182–189.
- Sharma, A., Hirulkar, NB., Wadel, P. (2011). Influence of hyperglycemia on renal function parameters in patients with diabetes mellitus. Intrational Journal Biology and Agriculture., 2: 734-739.
- Shen, C. R., Chen, Y. S., Yang, C. J., Chen, J. K., & Liu, C. L. (2010). Colloid chitin azure is a dispersible, low-cost substrate for chitinase measurements in a sensitive, fast, reproducible assay. Journal of Biomolecular screening, 15(2), 213-217.
- Shen, Z. & Jacobs-Lorena, M. (1997). Characterization of a novel gut-specific chitinase gene from the human malaria vector *Anopheles gambiae*. Journal of Biological Chemistry. 272(46): 28895-28900.
- Shibko, S., Koivistoinen, P., Tratnyek, CA., Newhall, AR., Friedman, L. (1966). A method for sequential quantitative separation and determination of protein, RNA, DNA, Lipid, and glycogen from a single rat liver homogenate or from a subcellular fraction. Analytical Biochemistry 19:514–528.
- SIDS Initial Assessment Report. (2002). Linalool. Unep Publications.

- Soltani, M., & Abess, I. F. (2021). Effet d'une huile essentielle extraite de Schinus molle sur les ravageurs des denrées stockées. Master en Ecophysiologie Animale, Université Larbi Tebessi-Tébessa. 95 p.
- Stamopoulos, DC., Damos, P., Karagianidou, G. (2007). Bioactivity of fve monoterpenoid vapours to *Tribolium confusum* (du Val) (Coleoptera: Tenebrionidae). Journal of Stored Products Research 43(4):571–577.
- Steele, J.E. (1981). The role of carbohydrate metabolism in physiological function. Energy Metabolism in Insects. Springer. 101-133.
- Steele, J.E. (1985). Hormonal modulation of Carbohydrate and lipid metabolism in fat body. Insect Biology in future, Academic Press. 253-271.
- Sugeçti, S., Büyükgüzel, K .(2018). Efects of oxfendazole on metabolic enzymes in hemolymph of *Galleria mellonella* L. (Lepidoptera: Pyralidae) larvae reared on artifcial diet. Karaelmas Sciences Engineering Journal 8(2).
- Sugumaran, M. (2010). Chapter 5- Chemistry of Cuticular Sclerotization. Advances in Insect Physiology. Academic Press. 39:151-209.
- Tabassum, R., Jahan, M., Naqvi, SNH .(1994). Determination of toxicity of Sisthion and RB–a formulation (neem extract) against *Tribolium castaneum* (Herbst) adults and their efect on transaminases. Neem Newslett (india) 11(1):7–9.
- Tanzubil, P. B., & McCAFFERY, A. R. (1990). Effects of azadirachtin and aqueous neem seed extracts on survival, growth and development of the African armyworm, *Spodoptera exempta*. Crop protection, 9(5), 383-386.
- Tarigan, S., Dadang, I., Sakti Harahap, I .(2016). Toxicological and physiological effects of essential oils against *Tribolium castaneum* (Coleoptera:Tenebrionidae) and *Callosobruchus maculatus* (Coleoptera: Bruchidae). Journal of Biopesticides 9:135–147.
- Terra, W. R., Ferriera, C., (2005). Biochemistry of digestion. In: Comprehensive molecular insect science by Lawrence I. Gilbert, Kostas Iatrou, and Sarjeet S. Gill, volum 3. Elsevier. Pp 171-224.
- Thomas, A. F., & Bessiere, Y. (1989). Limonene. Natural Product Reports, 6(3), 291-309.
- Tine, S., Brahmi, A., Yousf, R. (2021). Lutte contre les ravageurs des stocks. Noor Publishing. ISBN: 978-620-3-85842-6.

- Tine, S., Halaimia, A., Chechoui, J., Tine-Djebbar, F .(2017). Fumigant toxicity and repellent effect of azadirachtin against the lesser grain beetle, *Rhyzopertha dominica* (F.) (Col.: Bostrichidae). In: Recent advances in environmental science from the Euro-Mediterranean and surrounding regions, A Kallel, M Ksibi, H Ben Dhia and N. Khelif (Eds), Springer, Cham, pp 399–401.
- Tine, S., Soltani, M., Abess, N. (2021). Utilisation des huiles essentielles dans la lutte contre les insectes des denrées stockées. Editions Universitaires Européennes. ISBN: 978-620-3-42165-1.
- Trad, M., & Tine, A. O. (2022). Evaluation de l'effet d'une molécule bioactive sur les paramètres biochimiques et physiologiques d'un ravageur des stocks, *Rhyzopertha dominica* (Master dissertation, Université Larbi Tébessi-Tébessa).
- Tripathi, AK., Prajapati, V., Preet, S., Khanuja, S., Kumar, S. (2003). Efect of dlimonene on three stored-product beetles. Journal Economic Entomology 96(3):990–995.
- **Tsujita T, Ninomiya H, Okuda H .(1989).** p-nitrophenyl butyrate hydrolyzing activity of hormone-sensitive lipase from bovine adipose tissue. Journal of Lipid Research 30(7):997–620.
- Ukeh, DA., Umoetok, SBA .(2011). Repellent efects of fve monoterpenoid odours against *Tribolium castaneum* (Herbst) and *Rhyzopertha dominica* (F) in Calabar Nigeria. Crop Protection 30(10):1351–1355.
- Valizadeh, B., JalaliSendi, J., Zibaee, A., & Oftadeh, M. (2013). Effect of Neem based insecticide Achook® on mortality, biological and biochemical parameters of elm leaf beetle *Xanthogaleruca luteola* (Col.: Chrysomelidae). Journal of Crop Protection. 2(3) : 319-330.
- Van Asperen, K. (1962). A study of housefly esterases by means of a sensitive colorimetric method. Journal of insect physiology, 8(4), 401-416.
- Van Zyl RL, Seatlholo ST, van Vuuren SF, Viljoen AM. (2006). The biological activities of 20 nature identical essential oil. Journal of Essential Oil Research, 18, 129-133.
- Van Zyl, RL., Seatlholo, ST., van Vuuren, SF., Viljoen, AM. (2006). The biological activities of 20 nature identical essential oil. Journal of Essential Oil Research, 18, 129-133.

- Vijayaraghavan, C., Sivakumar, C., Kavitha, Z. & Sivasubramanian, P. (2010).
  Effect of plant extracts on biochemical components of cabbage leaf webber, *Crocidolomia binotalis* Zeller. Journal of Biopesticides. 3(1): 275-277.
- Walther, T. C. and Farese Jr, R. V. (2012). Lipid droplets and cellular lipid metabolism. Annual Review of Biochemistry 81: 687-714.
- Wang, CF., Zhang, WJ., You, CX., Guo, SS., Geng, ZF., Fan, L., Du., SS, Deng, ZW., Wang, YY. (2015). Insecticidal constituents of essential oil derived from *Zanthoxylum armatum* against two stored-product insects. Journal Oleo Science 64(8):861–868.
- War, AR .(2014). Efficacy of a Combined Treatment of Neem Oil Formulation and Endosulfan Against *Helicoverpa armigera* (Hub.) (Lepidoptera: Noctuidae). Intnational Journal of Insect Science 6:1–7.
- Yang, K., Wang, CF., You, CX., Geng, ZF., Sun, RQ., Guo, SS, Du, SS, Liu, ZL., Deng ,ZW .(2014). Bioactivity of essential oil of *Litsea cubeba* from China and its main compounds against two stored product insects. Journal Asia-Pacific Entomology 17(3):459–466.
- Yazdani, E., Sendi, J. J., & Hajizadeh, J. (2014). Effect of *Thymus vulgaris* L. and *Origanum vulgare* L. essential oils on toxicity, food consumption, and biochemical properties of lesser mulberry pyralid *Glyphodes pyloalis* Walker (Lepidoptera: Pyralidae). Journal of Plant Protection Research, 54(1).
- Yazdani, E., Sendi, J. J., Aliakbar, A., & Senthil-Nathan, S. (2013). Effect of *Lavandula angustifolia* essential oil against lesser mulberry pyralid *Glyphodes pyloalis* Walker (Lep: Pyralidae) and identification of its major derivatives. Pesticide Biochemistry and Physiology. 107(2): 250-257.
- Yeom, HJ., Kang, JS., Kim, GH., Park, IK. (2012). Insecticidal and acetylcholine esterase inhibition activity of Apiaceae plant essential oils and their constituents against adults of German cockroach (*Blattella germanica*). Journal of Agricultural Food Chemistry 60:7194–7203.
- Yildirim, E., Emsen, B., Kordali, S. (2013). Insecticidal effects of monoterpenes on Sitophilus zeamais Motschulsky (Coleoptera: Curculionidae). Journal Applied Botany and Food Quality 86:198–2.

- Yoon, C., Kang, S. H., Jang, S. A., Kim, Y. J., & Kim, G. H. (2007). Repellent efficacy of caraway and grapefruit oils for *Sitophilus oryzae* (Coleoptera: Curculionidae). Journal of Asia-Pacific Entomology, 10(3), 263-267.
- Zhao, M.; Du, J.(2020). Anti-Inflammatory and Protective Effects of <sub>D</sub>-Carvone on Lipopolysaccharide (LPS)-Induced Acute Lung Injury in Mice. Journal of King Saud University - Sciences. 32, 1592–1596.
- Zibaee, A., Bandani, AR .(2010). Efects of *Artemisia annua* L. (Asteracea) on the digestive enzymatic profles and the cellular immune reactions of the Sunnpest, *Eurygaster integriceps* (Heteroptera: Scutellaridae), against *Beauveria bassiana*. Bulletin Entomology Research. 100(2):185–196.
- Zibaee, A., Bandani, AR., Ramzi, S .(2008). Lipase and invertase activities in midgut and salivary glands of *Chilo suppressalis* (Walker) (Lepidoptera, Pyralidae), rice striped stem borer. Invertebrate Survival Journal 5(2):180–189.
- Zibaee, A., Bandani, AR., Talaei-Hassanlouei, R., Malagoli, D .(2011). Cellular immune reactions of the sunn pest, *Eurygaster integriceps*, to the entomopathogenic fungus, *Beauveria bassiana* and its secondary metabolites. Journal of Insect Science 11(1):1–16.